

Lane County

Tax Distribution Detail

For June 1 - 15, 2020

Funds Distributed on June 26, 2020





LANE COUNTY OPERATIONS / FINANCIAL SERVICES

To all Lane County Taxing Districts:

Below is a summary, and detailed documents, showing the amount paid to your district either by LGP deposit or by ACH on June 26, 2020 for Interest Income, County School Funds and Taxes collected 06/01/2020 through 06/15/2020.

The summary sheets are in alphabetical order however you may notice we have combined information for those of you who collect for multiple districts.

To find your detailed Fund Revenue Distribution sheet(s), please do a search (Ctrl+F) for your specific identifying fund-code located to the left of your district name. If you need to search for multiple districts, utilize Adobe's prior screen navigation keyboard shortcut (Alt + Left Arrow) which acts as a browser "back" button.

These reports are also available on our website at https://lanecounty.org/cms/One.aspx?portalId=3585881&pageId=4082568.

If you have any questions please contact Andrew Bemiller at andrew.bemiller@co.lane.or.us or Crystal Nevins at crystal.nevins@co.lane.or.us.

^{*}Please note: Since early 2017, Lane County has posted all tax distribution reports online. Please note that Lane County will no longer be providing year end summary reports. All distribution information will be available at our website anytime. Please contact us if you need any assistance navigating to our website or obtaining your districts detailed information.



LANE COUNTY OPERATIONS / FINANCIAL SERVICES

Fund-Code	District Name	Tax Distribution	CG UR Taxes	Interest Income	County School Funds (Annual)	Total
45-4114	Alsea School District 7J	27.85	-	0.46	627.63	655.94
60-6004	Bailey Spencer Rural Fire Protection District	395.36	-	6.74	-	402.10
45-4052	Bethel School District 52	46,412.46	-	774.17	415,429.02	462,615.65
47-4521	Bethel School District 52 Bond	14,461.34	-	241.83	-	14,703.17
45-4090	Blachly School District	875.43	-	14.62	17,180.70	18,070.75
67-6705	Blue River Water District	62.11	-	1.06	-	63.17
50-5005	City of Coburg	2,109.82	-	36.82	-	2,146.64
50-5006	Coburg Urban Renewal	1,087.77	-	18.48	-	1,106.25
50-5010	City of Cottage Grove	13,342.04	0.03	227.44	-	13,569.51
50-5015	City of Creswell	2,893.31	-	49.55	-	2,942.86
50-5030	City of Eugene	347,541.20	-	5,928.85	-	353,470.05
50-5031 50-5033	Eugene Urban Renewal Downtown Eugene Urban Renewal Riverfront	6,790.26 7,131.84	-	115.25 125.02	-	6,905.51 7,256.86
			-		-	
50-5035	City of Florence	7,778.36		132.39		7,910.75
50-5040	City of Junction City	7,740.61	-	133.44	-	7,874.05
50-5045	City of Lowell	411.94	-	7.02	-	418.96
50-5050	City of Oakridge	3,020.38	-	51.59	-	3,071.97
50-5055 50-5057	City of Springfield Glenwood Urban Renewal Dist.	93,804.08 2,747.99	-	1,623.76 46.58	-	95,427.84 2,794.57
50-5056	Springfield Downtown UR	2,053.70	-	36.49	-	2,090.19
50-5060	City of Veneta	4,560.21	-	77.70	-	4,637.91
50-5065	City of Westfir	365.37	-	6.21	-	371.58
60-6008	Coburg Rural Fire Protection District	1,815.85	-	31.84	-	1,847.69
62-6008	Coburg RFPD - Bond	20.47	-	-	-	20.47
45-4040	Creswell School District 40	14,292.15	-	234.08	96,190.85	110,717.08
67-6707	Creswell Water Control District	8.02	-	0.17	-	8.19
45-4066	Crow-Applegate-Lorane School District 66	4,845.26	-	81.79	18,390.05	23,317.10
05-0000 45-4071	Lane Education Service District Lowell School District 71	20,897.76 4,015.50	-	348.00 68.63	56,876.17	21,245.76 60,960.30
45-4079	Marcola School District 79J	3,627.03		60.56	38,568.90	42,256.49
68-9010	Dearborn Island Water Control	14.31	-	0.23	-	14.54
60-6020	Dexter Rural Fire Protection District	997.92	-	16.99	-	1,014.91
74-0000	Dexter Sanitary Dist.	32.69	-	0.64	-	33.33
60-6028	Eugene Rural Fire Protection District	1,082.57	-	18.45	-	1,101.02
45-4004	Eugene School District 4J	345,321.03	-	5,885.61	1,269,397.09	1,620,603.73
69-6925	Fern Ridge Library District	1,907.72	-	32.80	· · · · · · - · · · · · · · · · · · · ·	1,940.52
45-4028	Fern Ridge School District 28J	18,485.92	-	308.40	111,188.40	129,982.72
68-6830	Fertile District Improvement	4.37	-	0.07	-	4.44
67-6710	Glenwood Water District	505.22	-	8.47	-	513.69
60-6032	Goshen Rural Fire Protection District	1,895.33	-	32.26	-	1,927.59
60-6048	Pleasant Hill Rural Fire Protection District	1,114.79	-	18.95	-	1,133.74
45-4155 47-4111	Harrisburg School District 7 HARRISBURG SCHOOL DISTRICT	551.65 143.79	-	8.60 3.20	3,942.61	4,502.86 146.99
60-6034	Hazeldell Fire District	443.98	<u>-</u>	7.56	_	451.54
	Heceta Water District	0.84	-	7.50	-	0.84
67-6715		3,778.24		64.83	-	
60-6036	Junction City Rural Fire Protection District		-		126.064.00	3,843.07
45-4069	Junction City School District 69	20,197.32	-	337.38	126,864.00	147,398.70
68-6835 68-6836	Junction City Water Control District Junction City Water Control District-SPECIAL	789.93 100.94	-	13.61	-	803.54 102.63
60-6039	Lake Creek Rural Fire Protection District	333.91	-	5.68	-	339.59
48-4180	Lane Community College	79,380.49	-	1,320.26	-	80,700.75
		77,500.17		-,020.20		22,700.75



LANE COUNTY OPERATIONS / FINANCIAL SERVICES

			aa	• . · · =	County School	
Fund-Code	District Name	Tax Distribution	CG UR Taxes	Interest Income	Funds (Annual)	Total
24-1789 24-1900	LANE COUNTY General Fund LANE COUNTY General Fund (Late file penalty)	121,250.89 1,026.70	-	2,017.96 17.59		123,268.85 1,044.29
290-170	Lane County Local Option	50,122.45	-	875.31		50,997.76
36-1706	Lane County General Obligation Bonds	36.17	-	-		36.17
56-0001 24-0109	CAFR Interest Tier 1&2 Lane County Misc Fees	60,037.36 (18,803.90)	-	<u>-</u>		60,037.36 (18,803.90)
242-576	Lane County Ext Svc Local Option - OSU	1,429.53	-	23.87	-	1,453.40
60-6040	Lane Fire Authority	12,654.25	-	223.03	_	12.877.28
60-6030	Lane County Fire District #1	440.49	-	-	-	440.49
69-6950	Lane Library District	1,196.58	-	20.44	-	1,217.02
45-4143	Lincoln County School District 143	692.79	-	11.43	-	704.22
45-4170	Linn-Benton-Lincoln ESD	84.37	-	1.40	-	85.77
60-6042	Lorane Rural Fire Protection District	301.92	-	5.07	-	306.99
60-6044	Lowell Rural Fire Protection District	1,365.88	-	23.32	-	1,389.20
57-0000	Manufactured Structure Ombudsman Fee	128.53	-	2.16	-	130.69
60-6060	Mapleton Fire Department	267.68	-	4.29	-	271.97
45-4032	Mapleton School District 32	2,458.69	-	41.01	11,477.13	13,976.83
67-6725	Marcola Water District	34.22	-	0.59	-	34.81
60-6072	McKenzie Fire & Rescue	4,124.39	-	70.15	-	4,194.54
67-6727	McKenzie Palisades Water Supply Corp	17.49	-	0.30	-	17.79
45-4068	McKenzie School District 68	5,336.11	-	86.22	15,023.14	20,445.47
60-6045	Mohawk Valley Rural Fire Protection District	2,182.36	-	38.00		2,220.36
60-6046	Monroe Rural Fire Protection District	85.30	-	1.43	_	86.73
45-4102	Monroe School District 1J	223.48	<u>-</u>	3.70	<u>-</u>	227.18
64-0000	Noti Lighting	0.26	-	-	-	0.26
45-4076	Oakridge School District 76	4,545.40	<u>-</u>	76.00	42,654.49	47,275.89
55-0000	Oregon Dept. of Forestry	760.09	<u>-</u>	13.10	-	773.19
55-0001	Oregon Dept. of Forestry	916.26	-	16.05	- -	932.31
55-0002	Oregon Dept. of Forestry	1,294.24	-	22.31	-	1,316.55
55-0003	Oregon Dept. of Forestry	1,682.43	-	29.05	70.404.12	1,711.48
45-4001	Pleasant Hill School District 1	11,987.99	-	197.54	78,484.12	90,669.65
75-0000	Port of Siuslaw	901.68	-	15.37	-	917.05
67-6735	Rainbow Water & Fire District	4,188.96	-	71.40	-	4,260.36
70-7010	River Road Park & Rec District	5,394.79	-	91.66	-	5,486.45
68-6845	River Road Water Control Subdistrict 1	37.42	-	0.64	-	38.06
67-6740	River Road Water District	2,815.61	-	47.85	-	2,863.46
60-6052	Santa Clara Rural Fire Protection District	2,962.65	-	50.39	-	3,013.04
67-6900	Shangri La Water District	151.66	-	2.58	-	154.24
69-6975	Siuslaw Public Library District	2,773.15	-	47.28	-	2,820.43
60-6056	Siuslaw Rural Fire Protection District	7,000.28	-	127.47	-	7,127.75
45-4097	Siuslaw School District 97J	25,770.06	-	409.56	98,944.42	125,124.04
60-6065	South Lane Co. Fire & Rescue	10,070.60	-	171.22	-	10,241.82
60-6064 60-6012	South Lane Co. Fire Protection District South Lane Co. Fire & Rescue(Creswell RFPD)	0.04	<u>-</u>	- -		0.04
45-4045	South Lane School District 45J	27,370.72	0.02	447.51	206,090.13	233,908.38
45-4019	Springfield School District 19	95,796.30	-	1,593.43	792,073.15	889,462.88
60-6068	Swisshome Deadwood Rural Fire Protection District	202.92	-	3.65	-	206.57
60-6075	Upper McKenzie Rural Fire Protection District	668.31	-	11.36	-	679.67
50-5043	Urban Renewal-City of Florence	1,443.82	-	25.20	-	1,469.02
50-5043	Veneta Urban Renewal Agency	2,079.36	-	35.70	- -	2,115.06
65-0000	Western Lane Ambulance District	4,344.87	-	74.16	- -	4,419.03
60-6080	Willakenzie Rural Fire Protection District	1,615.37	-	27.48		1,642.85
	Willamalane Park & Rec District		-	540.60	-	
70-7020		31,868.57	-		-	32,409.17
60-6084	Zumwalt Rural Fire Protection District	891.16	-	15.06	<u>-</u>	906.22
		1,588,447.16	0.05	26,197.11	3,399,402.00	5,014,046.32

Amount to be Distributed	Current Pay Po	\$	0.05	
	No Row River Urbar	n Renewal		
City of Cottage Grove Urbar	n Renewal Distribution			
		Percent of		Amount
Taxing District		Total		Distributed
Lane County	24-1789	7.7604103%	\$	-
Lane County Bond	24-1709	0.9488338%		-
City of Cottage Grove	50-5010	37.6645500%		0.03
Lane Community College	49 4490	3.7800708%	,	-
LCC Bond	48-4180	1.5868848%		-
Lane ESD	05-0000	1.3628038%		-
South Lane School Dist.	4E 404E	29.0218586%	'	0.01
South Lane SD Bond	45-4045	11.5642936%		0.01
South Lane RFPD	60-6065	6.3102943%		-
			\$	0.05
Any amount collected for the I				
Has been added to the Fund I	Revenue Distribution for yo	our LGP or Bank	Deposit Tota	l.

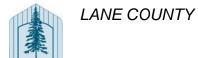
Disbursement of County School Funds June 11, 2020

LGIP#	District	Amount
	_	
4498	Bethel 52	415,429.02
4421	Blachly 90	17,180.70
4182	Creswell 40	96,190.85
4293	Crow 66	18,390.05
4269	Eugene 4J	1,269,397.09
4252	Fern Ridge 28J	111,188.40
4280	Junction City 69	126,864.00
4221	Lowell 71	56,876.17
4242	Mapleton 32	11,477.13
4507	Marcola 79J	38,568.90
4294	McKenzie 68	15,023.14
4296	Oakridge 76	42,654.49
4302	Pleasant Hill	78,484.12
4227	Siuslaw 97J	98,944.42
4241	South Lane 45J	206,090.13
4095	Springfield 19	792,073.15
5025	Alsea	627.63
5690	Harrisburg	3,942.61

Total **3,399,402.00**



District	Fund	Account	Description	Year	Period Revenue
LANE CO	OUNTY				
	24-1789		_		
		24-1789-27101	Revenue	2019	\$88,666.54
				2018	\$13,873.18
				2017	\$5,456.23
				2016	\$5,338.76
				2015	\$6.56
				2014	\$55.96
				2013	\$16.85
				2012	\$29.04
				2011	\$15.76 \$0.99
				2010	
				2009	\$11.09
				2008 2007	\$33.78 \$24.88
				2007	\$13.61
				2000	\$0.97
		24-1789-27102	Interest Revenue	2002	
		24-1769-27102	interest Revenue	2018	\$2,342.83 \$2,040.82
				2017	\$1,471.23
				2016	\$1,971.04
				2015	\$3.21
				2014	\$32.79
				2013	\$11.75
				2012	\$24.13
				2011	\$14.51
				2010	\$1.03
				2009	\$12.70
				2008	\$43.04
				2007	\$33.81
				2006	\$20.15
				2002	\$1.84
		24-1789-27103	Refund Interest Revenue	2020	(\$318.19)
				Fund Total:	\$121,250.89
	24-1900				
		24-1900-27101	Revenue	2019	\$773.04
				2018	\$112.43
				2017	\$38.77
				2016	\$39.93
				2015	\$0.04
				2014	\$0.38
				2013	\$0.11
				2012	\$0.21
				2011	\$0.13
				2010	\$0.01
				2009	\$0.11
				2008	\$0.29 \$0.31
				2007	\$0.21 \$0.40
				2006	\$0.10 \$0.01
		24 4000 27402	Interest Dever	2002	\$0.01
		24-1900-27102	Interest Revenue	2019	\$20.41
				2018 2017	\$16.54 \$10.45
_	C/0000 0.				



District	Fund	Account	Description	Year	Period Revenue
		24-1900-27102	Interest Revenue	2016	\$14.75
				2015	\$0.01
				2014	\$0.23
				2013	\$0.08
				2012	\$0.17
				2011	\$0.11
				2010	\$0.01
				2009	\$0.12
				2008	\$0.37
				2007	\$0.29
				2007	\$0.29
				2002	\$0.13
		24 4000 27402	Refund Interest Revenue		
		24-1900-27103	Refund interest Revenue	2020	(\$2.77)
				Fund Total:	\$1,026.70
	242-57				
		242-5766015-27101	Revenue	2019	\$1,048.88
				2018	\$164.01
				2017	\$64.64
				2016	\$63.16
		242-5766015-27102	Interest Revenue	2019	\$27.73
				2018	\$24.14
				2017	\$17.42
				2016	\$23.31
		242-5766015-27103	Refund Interest Revenue	2020	(\$3.76)
				Fund Total:	\$1,429.53
	290-17	06 LANE COUNTY LOCAL OPTIC	ON .		* ·, ·=····
		290-1706-27101	Revenue	2019	\$38,459.97
				2018	\$5,632.08
				2017	\$1,637.51
				2016	\$1,599.61
				2015	\$2.84
				2014	\$24.02
				2013	\$7.16
		290-1706-27102	Interest Revenue	2019	\$1,016.23
		290-1700-27102	interest Revenue	2019	\$828.52
				2017	\$441.52
				2016	\$590.54
				2015	\$1.39
				2014	\$14.08
		290-1706-27103	Refund Interest Revenue	2013	\$5.00
		290-1706-27103	Refund interest Revenue	2020	(\$138.02)
				Fund Total:	\$50,122.45
	36-170		_		
		36-1706-27101	Revenue	2014	\$4.59
				2013	\$1.42
				2012	\$2.53
				2011	\$1.42
				2010	\$0.09
				2009	\$1.02
				2008	\$3.20
				2007	\$2.38
				2006	\$1.39
					,





District	Fund	Account	Description	Year	Period Revenue
		36-1706-27101	Revenue	2002	\$0.12
		36-1706-27102	Interest Revenue	2014	\$2.70
				2013	\$0.99
				2012	\$2.11
				2011	\$1.31
				2010	\$0.09
				2009	\$1.17
				2008	\$4.10
				2007	\$3.24
				2006	\$2.06
				2002	\$0.24
				Fund Total:	\$36.17
	64-0000	NOTI LIGHTING 64-0000-27101	Revenue	2018	\$0.11
		64-0000-27101	Revenue	2016	\$0.11 \$0.14
		64-0000-27102	Interest Revenue	2016	\$0.14
				Fund Total:	\$0.26
				District Total:	\$173,866.00
				Totals by Year: 2020	(\$462.74)
				2019	\$132,355.63
				2018	\$22,691.83
				2017	\$9,137.77
				2016	\$9,641.25
				2015	\$14.05
				2014	\$134.75
				2013	\$43.36
				2012	\$58.19
				2011	\$33.24
				2010	\$2.22
				2009	\$26.21
				2008	\$84.78
				2007	\$64.81
				2006	\$37.46
				2002	\$3.19



District	Fund	Account	Description	Year	Period Revenue
LANE C	OUNTY -	- MISCELLANEOUS REVENUE			
	01-900	0 PREPAYMENTS			
		01-9000-27101-011	Prepay Suspense	2020	(\$3,002.86)
		01-9000-27101-022	Prepay Personal	2020	\$1,073.89
		01-9000-27101-025	Prepay Farm Deferrals	2020	\$12,355.28
		01-9000-27101-033	Prepay Clerical Error	2020	\$5,303.81
				Fund Total:	\$15,730.12
	1001	REFUNDS & OVER/SHORT			
		01-0000-11002	Over and Short	2020	\$53.86
		01-0000-27105	Refund	2020	(\$36,664.42)
				Fund Total:	(\$36,610.56)
	24-000	0 LC - REVENUE			
		24-0000-27101	Revenue	2018	\$120.00
				2017	\$40.00
				2016	\$18.60
				2015	\$20.00
				2014	\$20.00
				2012	\$20.00
				2009	\$20.00
				2008	\$45.00
				2007	\$15.00
				2006	\$15.00
		24-2710450-46652	Warrant Recording Fee Revenue	2018	\$192.00
			· ·	2017	\$64.00
				2016	\$29.76
				2015	\$32.00
				2014	\$32.00
				2012	\$32.00
				2009	\$32.00
				2008	\$96.00
		24-2710460-46652	HCSD Recording Fee Revenue	2016	\$19.53
				2015	\$21.00
				2014	\$21.00
				2012	\$16.00
				2009	\$16.00
				Fund Total:	\$936.89
	24-010	9 LC - MISC FEES			
		24-0109-43350-020	Late Filing Fees	2020	\$779.65
		24-0109-44450-020	Public Information(PTM)	2020	\$60.00
		24-0109-46684-020	AT Application Fee	2020	(\$50.00)
		24-0109-48985-040	Bank Return Item Fee	2019	\$245.00
				2018	\$35.00
				2017	\$70.00
				Fund Total:	\$1,139.65



LANE COUNTY

Fund Revenue Distribution For Period

From 06-01-2020 To 06-15-2020

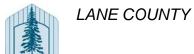
	District Total:	(\$18,803.90)
	Totals by Year: 2020	(\$20,090.79)
	2019	\$245.00
	2018	\$347.00
	2017	\$174.00
	2016	\$67.89
	2015	\$73.00
	2014	\$73.00
	2012	\$68.00
	2009	\$68.00
	2008	\$141.00

2007

2006

\$15.00

\$15.00



District	Fund	Account	Description	Year	Period Revenue
STATE	OF OREC	SON			
	56-000	0 CAFR INTEREST TIER 1			
		56-0000-27102	Interest Revenue	2019	\$13,410.82
				2018	\$11,443.40
				2017	\$8,089.33
				2016	\$10,889.69
				2015	\$17.78
				2014	\$181.53
				2013	\$64.62
				2012	\$125.54
				2011	\$76.63
				2010	\$5.48
				2009	\$69.24
				2008	\$230.36
				2007	\$179.21
				2006	\$109.62
				2002	\$9.71
				Fund Total:	\$44,902.96
	56-000°				
		56-0001-27102	Interest Revenue	2019	\$4,477.57
				2018	\$3,865.51
				2017	\$2,735.94
				2016	\$3,690.85
				2015	\$5.94
				2014	\$61.34
				2013	\$22.05
				2012	\$44.45
				2011	\$26.59
				2010	\$1.92
				2009	\$23.91
				2008	\$77.34
				2007	\$60.16
				2006	\$37.61
				2002	\$3.22
				Fund Total:	\$15,134.40



Fund Revenue Distribution For Period

From 06-01-2020 To 06-15-2020

District	Fund	Account	Description	Year	Period Revenue
				District Total:	\$60,037.36
				Totals by Year: 2019	\$17,888.39
				2018	\$15,308.91
				2017	\$10,825.27
				2016	\$14,580.54
				2015	\$23.72
				2014	\$242.87
				2013	\$86.67
				2012	\$169.99
				2011	\$103.22
				2010	\$7.40
				2009	\$93.15
				2008	\$307.70
				2007	\$239.37

2006

2002

\$147.23

\$12.93



LANE COUNTY

Fund Revenue Distribution For Period

CITY OF COBURG 50-5005 CITY OF COBURG 50-5005-27101 Revenue 2019 2018 2017 2016 2015 2014 2013 2012 2011 2010 2009 2008 2007 2006 2002 50-5005-27102 Interest Revenue 2019 2018 2017 2016 2017 2016 2019 2018 2017 2016 2017 2016 2015 2014 2013 2017 2016 2015 2014 2013 2012 2011 2010 2009 2008 2007 2008 2002 2019 2018 2017 2016 2015 2016 2015 2014 2013 2012 2011 2010 2009 2008	\$1,617.69 \$234.59 \$87.60 \$85.75 \$0.10 \$0.73 \$0.22 \$0.44 \$0.02 \$0.18 \$0.58 \$0.42 \$0.24 \$0.02 \$0.24
50-5005-27101 Revenue 2019 2018 2017 2016 2015 2014 2013 2012 2011 2010 2009 2008 2007 2006 2007 2006 2007 2019 2019 2019 2019 2019 2018 2017 2016 2017 2016 2017 2016 2017 2016 2017 2016 2015 2017 2016 2015 2011 2010 2009	\$234.59 \$87.60 \$85.75 \$0.10 \$0.73 \$0.22 \$0.44 \$0.02 \$0.18 \$0.58 \$0.42 \$0.24 \$0.02 \$0.24
2018 2017 2016 2015 2014 2013 2012 2011 2010 2009 2008 2007 2006 2002 50-5005-27102 Interest Revenue 2019 2018 2017 2016 2018 2017 2016 2018 2017 2018 2018 2019 2018 2019 2018 2019 2018 2019 2018 2019 2018 2019 2018 2019 2018 2019 2018 2019 2019 2019 2010 2010 2010 2009	\$234.59 \$87.60 \$85.75 \$0.10 \$0.73 \$0.22 \$0.44 \$0.02 \$0.18 \$0.58 \$0.42 \$0.24 \$0.02 \$0.24
2017 2016 2015 2014 2013 2012 2011 2010 2009 2009 2008 2007 2006 2002 50-5005-27102 Interest Revenue 2019 2018 2017 2016 2015 2016 2015 2014 2013 2012 2014 2013 2012 2011 2010 2009	\$87.60 \$85.75 \$0.10 \$0.73 \$0.22 \$0.44 \$0.02 \$0.18 \$0.58 \$0.42 \$0.24 \$0.02 \$27.35
2016 2015 2014 2013 2012 2011 2010 2009 2008 2007 2006 2002 50-5005-27102 Interest Revenue 2019 2018 2017 2016 2015 2014 2013 2012 2014 2013 2012 2011 2010 2009	\$85.75 \$0.10 \$0.73 \$0.22 \$0.44 \$0.02 \$0.18 \$0.58 \$0.42 \$0.24 \$0.02 \$27.35
2015 2014 2013 2012 2011 2011 2010 2009 2008 2007 2006 2002 50-5005-27102 Interest Revenue 2018 2017 2016 2015 2014 2013 2012 2014 2013 2012 2011 2010 2009	\$0.10 \$0.73 \$0.22 \$0.44 \$0.02 \$0.18 \$0.58 \$0.42 \$0.24 \$0.02 \$27.35
2014 2013 2012 2011 2010 2009 2009 2008 2007 2006 2002 50-5005-27102 Interest Revenue 2018 2017 2016 2015 2014 2013 2014 2013 2012 2014 2013 2012 2011 2010 2009	\$0.73 \$0.22 \$0.44 \$0.02 \$0.18 \$0.58 \$0.42 \$0.24 \$0.02 \$27.35
2013 2012 2011 2011 2010 2009 2008 2007 2006 2002 50-5005-27102 Interest Revenue 2019 2018 2017 2016 2015 2014 2013 2012 2014 2013 2012 2011 2010 2009	\$0.22 \$0.44 \$0.24 \$0.02 \$0.18 \$0.58 \$0.42 \$0.24 \$0.02 \$27.35
2012 2011 2010 2009 2008 2008 2007 2006 2002 50-5005-27102 Interest Revenue 2019 2018 2017 2016 2015 2014 2013 2012 2011 2010 2009	\$0.44 \$0.24 \$0.02 \$0.18 \$0.58 \$0.42 \$0.24 \$0.02 \$27.35
2011 2010 2009 2008 2007 2006 2002 50-5005-27102 Interest Revenue 2019 2017 2016 2017 2016 2015 2014 2013 2012 2011 2010 2009	\$0.24 \$0.02 \$0.18 \$0.58 \$0.42 \$0.24 \$0.02 \$27.35
2010 2009 2008 2007 2006 2002 50-5005-27102 Interest Revenue 2019 2017 2016 2015 2014 2013 2012 2011 2010 2009	\$0.02 \$0.18 \$0.58 \$0.42 \$0.24 \$0.02 \$27.35
2009 2008 2007 2006 2002 50-5005-27102 Interest Revenue 2019 2018 2017 2016 2015 2014 2013 2012 2011 2010 2009	\$0.18 \$0.58 \$0.42 \$0.24 \$0.02 \$27.35
2008 2007 2006 2002 50-5005-27102 Interest Revenue 2019 2018 2017 2016 2015 2014 2013 2012 2011 2010 2009	\$0.58 \$0.42 \$0.24 \$0.02 \$27.35
2007 2006 2002 50-5005-27102 Interest Revenue 2019 2018 2017 2016 2015 2014 2013 2012 2011 2010 2009	\$0.42 \$0.24 \$0.02 \$27.35
2006 2002 50-5005-27102 Interest Revenue 2019 2018 2017 2016 2015 2014 2013 2012 2011 2010 2010 2009	\$0.24 \$0.02 \$27.35
2002 50-5005-27102 Interest Revenue 2019 2018 2017 2016 2015 2014 2013 2012 2011 2010 2009	\$0.02 \$27.35
50-5005-27102 Interest Revenue 2019 2018 2017 2016 2015 2014 2013 2012 2011 2010 2009	\$27.35
2018 2017 2016 2015 2014 2013 2012 2011 2010 2009	
2016 2015 2014 2013 2012 2011 2010 2009	\$22.11
2015 2014 2013 2012 2011 2010 2009	\$15.12
2014 2013 2012 2011 2010 2009	\$20.23
2013 2012 2011 2010 2009	\$0.03
2012 2011 2010 2009	\$0.27
2011 2010 2009	\$0.09
2010 2009	\$0.24
2009	\$0.15
	\$0.01
2008	\$0.13
	\$0.47
2007	\$0.37
2006	\$0.22
2002	\$0.02
50-5005-27103 Refund Interest Revenue 2020	(\$5.81)
Fund Total:	\$2,109.82
District Total:	\$2,109.82
Totals by Year: 2020	(\$5.81)
2019	\$1,645.04
2018	\$256.70
2017	\$102.72
2016	\$105.98
2015	\$0.13
2014	\$1.00
2013	\$0.31
2012	\$0.68
2011	\$0.39
2010	\$0.03
2009	\$0.31
2008	\$1.05
2007	\$0.79
2006	ዕ ስ 46
2002	\$0.46 \$0.04



LANE COUNTY

Fund Revenue Distribution For Period

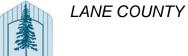
District Fund	Account	Description	Ye	ear	Period Revenue
CITY OF COTTA	AGE GROVE				
50-501	10 CITY OF COTTAGE GROVE				
	50-5010-27101	Revenue		019	\$9,993.40
				018	\$1,561.67
				017	\$614.03
				016	\$605.30
				015	\$0.73
				014	\$6.40
				013	\$1.92
				012	\$3.32
				011	\$1.87
				010	\$0.12
				009	\$1.28
				800	\$3.92
				007	\$2.90
				006	\$1.53
			20	002	\$0.10
	50-5010-27102	Interest Revenue	20	019	\$168.93
			20	018	\$146.99
			20	017	\$105.93
			20	016	\$142.89
			20	015	\$0.24
			20	014	\$2.41
			20	013	\$0.86
			20	012	\$1.77
			20	011	\$1.10
			20	010	\$0.08
			20	009	\$0.94
			20	800	\$3.19
			20	007	\$2.51
			20	006	\$1.45
			20	002	\$0.12
	50-5010-27103	Refund Interest Revenue	20	020	(\$35.86)
			Fund To	otal:	\$13,342.04
			District To	otal:	\$13,342.04
			Totals by Year: 20	020	(\$35.86)
			20	019	\$10,162.33
				018	\$1,708.66
				017	\$719.96
				016	\$748.19
				015	\$0.97
				014	\$8.81
				013	\$2.78
				012	\$5.09
				011	\$2.97
				010	\$0.20
				009	\$2.22
			20	800	\$7.11
			20	007	\$5.41
			20	006	\$2.98
				002	\$0.22



LANE COUNTY

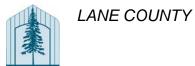
Fund Revenue Distribution For Period

CITY OF CRESWELL 50-5015	\$2,177.33 \$336.90 \$130.49 \$127.59 \$0.16 \$1.33 \$0.40 \$0.70 \$0.36 \$0.02
50-5015-27101 Revenue 2019 2018 2017 2016 2015 2014 2013 2012 2011 2010	\$336.90 \$130.49 \$127.59 \$0.16 \$1.33 \$0.40 \$0.70 \$0.36
2018 2017 2016 2015 2014 2013 2012 2011 2010	\$336.90 \$130.49 \$127.59 \$0.16 \$1.33 \$0.40 \$0.70 \$0.36
2017 2016 2015 2014 2013 2012 2011 2010	\$130.49 \$127.59 \$0.16 \$1.33 \$0.40 \$0.70 \$0.36
2016 2015 2014 2013 2012 2011 2010	\$127.59 \$0.16 \$1.33 \$0.40 \$0.70 \$0.36
2015 2014 2013 2012 2011 2010	\$0.16 \$1.33 \$0.40 \$0.70 \$0.36
2014 2013 2012 2011 2010	\$1.33 \$0.40 \$0.70 \$0.36
2013 2012 2011 2010	\$0.40 \$0.70 \$0.36
2012 2011 2010	\$0.70 \$0.36
2011 2010	\$0.36
2010	
	\$0.02
2009	\$0.25
2008	\$0.76
2007	\$0.52
2006	\$0.28
2002	\$0.01
50-5015-27102 Interest Revenue 2019	\$36.81
2018	\$31.70
2017	\$22.51
2016	\$30.12
2015	\$0.04
2014	\$0.49
2013	\$0.18
2012	\$0.37
2011	\$0.23
2010	\$0.02
2009	\$0.18
2008	\$0.63
2007	\$0.46
2006	\$0.27
2002	\$0.02
50-5015-27103 Refund Interest Revenue 2020	(\$7.82)
Fund Total:	\$2,893.31
District Total:	\$2,893.31
Totals by Year: 2020	(\$7.82)
2019	\$2,214.14
2018	\$368.60
2017	\$153.00
2016	\$157.71
2015	\$0.20
2014	\$1.82
2013	\$0.58
2012	\$1.07
2012	\$0.59
2010	\$0.04
2009	\$0.43
2008	\$1.39
2007	\$0.98
2006	\$0.55
2002	\$0.03



Fund Revenue Distribution For Period From 06-01-2020 To 06-15-2020

District	Fund	Account	Description	Year	Period Revenue
CITY OF	EUGENI	Ē			
	50-5030	CITY OF EUGENE			
		50-5030-27101	Revenue	2019	\$260,506.84
				2018	\$41,081.13
				2017	\$15,770.01
				2016	\$15,498.02
				2015	\$19.22
				2014	\$160.35
				2013	\$48.77
				2012	\$83.58
				2011	\$45.51
				2010	\$2.95
				2009	\$33.64
				2008	\$93.84
				2007	\$70.64
				2006	\$42.49
				2002	\$2.89
		50-5030-27102	Interest Revenue	2019	\$4,404.00
				2018	\$3,866.43
				2017	\$2,720.48
				2016	\$3,658.29
				2015	\$5.93
				2014	\$60.04
				2013	\$21.62
				2012	\$44.35
				2011	\$26.66
				2010	\$1.96
				2009	\$24.59
				2008	\$76.92
				2007 2006	\$61.32 \$40.18
				2000	\$3.43
		50-5030-27103	Refund Interest Revenue	2020	(\$934.88)
				Fund Total:	\$347,541.20
				District Total:	\$347,541.20
				Totals by Year: 2020	(\$934.88)
				2019	\$264,910.84
				2018	\$44,947.56
				2017	\$18,490.49
				2016	\$19,156.31
				2015	\$25.15
				2014	\$220.39
				2013	\$70.39
				2013	\$127.93
			2012	\$72.17	
				2010	\$4.91
				2009	\$58.23
				2008	\$170.76
				2007	\$131.96
				2006	\$82.67
				2002	\$6.32



Fund Revenue Distribution For Period


District	Fund	Account	Description		Year	Period Revenue
CITY OF	FLORE	NCE				
	50-5035					
		50-5035-27101	Revenue		2019	\$5,817.25
					2018	\$909.70
					2017	\$360.95
					2016	\$356.46
					2015	\$0.43
					2014	\$3.99
					2013	\$1.27
					2012	\$1.93
					2011	\$1.06
					2010	\$0.08
					2009	\$0.84
					2008	\$2.57
					2007	\$1.88
					2006	\$1.04
		E0 E00E 07400	Interest Devenue		2002	\$0.07
		50-5035-27102	Interest Revenue		2019	\$98.34
					2018	\$85.63
					2017	\$62.27
					2016	\$84.14
					2015	\$0.14
					2014	\$1.49
					2013	\$0.57
					2012	\$1.03
					2011	\$0.63
					2010 2009	\$0.05 \$0.62
					2009	\$0.62 \$2.10
					2008	\$2.10 \$1.64
					2007	\$0.98
					2002	\$0.98
		50-5035-27103	Refund Interest Revenue		2020	(\$20.88)
		30-3033-27103	Refulid Interest Revenue			-
				Fund	l Total:	\$7,778.36
				Distric	t Total:	\$7,778.36
				Totals by Year:	2020	(\$20.88)
					2019	\$5,915.59
					2018	\$995.33
					2017	\$423.22
					2016	\$440.60
					2015	\$0.57
					2014	\$5.48
					2013	\$1.84
					2012	\$2.96
					2012	\$1.69
					2011	\$0.13
					2009	\$1.46
					2008	\$4.67
					2007	\$3.52
					2006 2002	\$2.02 \$0.16



LANE COUNTY

Fund Revenue Distribution For Period

District F	und	Account	Description		Year	Period Revenue
CITY OF JU	UNCTIO	ON CITY				
50	0-5040	CITY OF JUNCTION CITY				
		50-5040-27101	Revenue		2019	\$5,862.99
					2018	\$888.50
					2017	\$340.23
					2016	\$330.79
					2015	\$0.40
					2014	\$3.42
					2013	\$1.02
					2012	\$1.77
					2011 2010	\$0.93 \$0.06
					2010	\$0.06 \$0.64
					2009	\$0.64 \$1.95
					2006	\$1.33
					2006	\$0.72
					2002	\$0.05
		50-5040-27102	Interest Revenue		2019	\$99.12
		00 0040 27 102	merest revende		2018	\$83.64
					2017	\$58.70
					2016	\$78.09
					2015	\$0.13
					2014	\$1.27
					2013	\$0.45
					2012	\$0.95
					2011	\$0.55
					2010	\$0.04
					2009	\$0.47
					2008	\$1.54
					2007	\$1.16
					2006	\$0.68
					2002	\$0.06
		50-5040-27103	Refund Interest Revenue		2020	(\$21.04)
				Fund	d Total:	\$7,740.61
				Distric	t Total:	\$7,740.61
				Totals by Year:	2020	(\$21.04)
					2019	\$5,962.11
					2018	\$972.14
					2017	\$398.93
					2016	\$408.88
					2015	\$0.53
					2014	\$4.69
					2013	\$1.47
					2012	\$2.72
					2011	\$1.48
					2010	\$0.10
					2009	\$1.11
					2008	\$3.49
					2007	\$2.49
					2006	\$1.40
					2002	\$0.11
						Ψ1



District	Fund	Account	Description		Year	Period Revenue
CITY OF	LOWEL					
	50-5045					
		50-5045-27101	Revenue		2019	\$308.52
					2018	\$48.02
					2017	\$19.07
					2016	\$18.83
					2015	\$0.02
					2014	\$0.21
					2013	\$0.05
					2012	\$0.10
					2011	\$0.06
					2009	\$0.03
					2008	\$0.11
					2007	\$0.08
					2006	\$0.04
		50-5045-27102	Interest Revenue		2019	\$5.21
					2018	\$4.52
					2017	\$3.30
					2016	\$4.46
					2014	\$0.07
					2013	\$0.03
					2012	\$0.05
					2011	\$0.03
					2009	\$0.03
					2008	\$0.09
					2007	\$0.07
		50 50 45 07400	Defendation of December		2006	\$0.04
		50-5045-27103	Refund Interest Revenue		2020	(\$1.10)
				Fund	l Total:	\$411.94
				Distric	t Total:	\$411.94
				Totals by Year:	2020	(\$1.10)
					2019	\$313.73
					2018	\$52.54
					2017	\$22.37
					2016	\$23.29
					2015	\$0.02
					2014	\$0.28
					2013	\$0.08
					2012	\$0.15
					2011	\$0.09
					2009	\$0.06
					2009	\$0.20
					2008	\$0.20 \$0.15
					2006	\$0.08



LANE COUNTY

Fund Revenue Distribution For Period

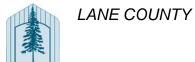
District	Fund	Account	Description		Year	Period Revenue
CITY OF	OAKRID	OGE				_
	50-5050					
		50-5050-27101	Revenue		2019	\$2,266.72
					2018	\$350.52
					2017	\$138.51
					2016	\$135.97
					2015 2014	\$0.16 \$1.55
					2014	\$0.47
					2013	\$0.82
					2012	\$0.45
					2010	\$0.03
					2009	\$0.32
					2008	\$0.97
					2007	\$0.70
					2006	\$0.38
					2002	\$0.03
		50-5050-27102	Interest Revenue		2019	\$38.32
					2018	\$32.99
					2017	\$23.91
					2016	\$32.11
					2015	\$0.04
					2014	\$0.59
					2013	\$0.21
					2012	\$0.44
					2011	\$0.26
					2010	\$0.02
					2009	\$0.23
					2008	\$0.79
					2007	\$0.60
					2006	\$0.37
					2002	\$0.04
		50-5050-27103	Refund Interest Revenue		2020	(\$8.14)
				Fund	d Total:	\$3,020.38
				Distric	t Total:	\$3,020.38
				Totals by Year:	2020	(\$8.14)
					2019	\$2,305.04
					2018	\$383.51
					2017	\$162.42
					2016	\$168.08
					2015	\$0.20
					2014	\$2.14
					2013	\$0.68
					2012	\$1.26
					2011	\$0.71
					2010	\$0.05
					2009	\$0.55
					2008	\$1.76
					2007	\$1.30
					2007	\$0.75
					2002	\$0.07
					2002	ψ0.01



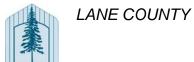
LANE COUNTY

Fund Revenue Distribution For Period

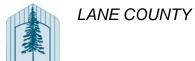
District	Fund	Account	Description		Year	Period Revenue
CITY OF	SPRING	FIELD				
	50-5055					
		50-5055-27101	Revenue		2019	\$71,345.85
					2018	\$10,472.19
					2017	\$4,063.63
					2016	\$4,063.93
					2015	\$4.98
					2014 2013	\$45.64 \$13.63
					2013	\$13.62 \$23.40
					2012	\$23.40 \$12.69
					2010	\$0.79
					2009	\$8.97
					2008	\$27.26
					2007	\$17.50
					2006	\$9.31
					2002	\$0.55
		50-5055-27102	Interest Revenue		2019	\$1,206.14
					2018	\$985.61
					2017	\$701.03
					2016	\$959.33
					2015	\$1.55
					2014	\$17.12
					2013	\$6.08
					2012	\$12.43
					2011	\$7.45
					2010	\$0.53
					2009	\$6.57
					2008	\$21.27
					2007	\$15.20
					2006	\$8.83
		E0 E0EE 27402	Refund Interest Revenue		2002	\$0.66
		50-5055-27103	Refund Interest Revenue		2020	(\$256.03)
				Fund	d Total:	\$93,804.08
				Distric	t Total:	\$93,804.08
				Totals by Year:	2020	(\$256.03)
					2019	\$72,551.99
					2018	\$11,457.80
					2017	\$4,764.66
					2016	\$5,023.26
					2015	\$6.53
					2014	\$62.76
					2013	\$19.70
					2012	\$35.83
					2011	\$20.14
					2010	\$1.32
					2009	\$15.54
					2008	\$48.53
					2007	\$32.70
					2006	\$18.14
					2002	\$1.21
					- *=	



District	Fund	Account	Description		Year	Period Revenue
CITY OF V	VENETA	\				
	50-5060	CITY OF VENETA				
		50-5060-27101	Revenue		2019	\$3,413.91
					2018	\$533.98
					2017	\$213.67
					2016	\$205.03
					2015	\$0.26
					2014	\$2.15
					2013	\$0.64
					2012	\$1.16
					2011 2010	\$0.63 \$0.04
					2010	\$0.04 \$0.41
					2009	\$1.23
					2007	\$0.88
					2006	\$0.45
					2002	\$0.02
		50-5060-27102	Interest Revenue		2019	\$57.73
					2018	\$50.27
					2017	\$36.87
					2016	\$48.40
					2015	\$0.09
					2014	\$0.81
					2013	\$0.29
					2012	\$0.62
					2011	\$0.37
					2010	\$0.03
					2009	\$0.30
					2008	\$1.00
					2007	\$0.76
					2006	\$0.43
			5.4.44		2002	\$0.03
		50-5060-27103	Refund Interest Revenue		2020	(\$12.25)
				Fund	d Total:	\$4,560.21
				Distric	t Total:	\$4,560.21
				Totals by Year:	2020	(\$12.25)
					2019	\$3,471.64
					2018	\$584.25
					2017	\$250.54
					2016	\$253.43
					2015	\$0.35
					2014	\$2.96
					2013	\$0.93
					2012	\$1.78
					2011	\$1.00
					2010	\$0.07
					2009	\$0.71
					2008	\$2.23
					2007	\$1.64
					2006	\$0.88
					2002	\$0.05
				L	v=	ψ0.00

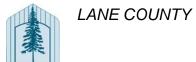


District	Fund	Account	Description		Year	Period Revenue
CITY OF	WESTFI	R				_
	50-5065	CITY OF WESTFIR				
		50-5065-27101	Revenue		2019	\$272.75
					2018	\$42.44
					2017	\$16.99
					2016	\$17.46
				2015	\$0.02	
					2014	\$0.18
					2013	\$0.05
					2012	\$0.08
					2011	\$0.06
					2009	\$0.03
					2008	\$0.11
					2007	\$0.07
					2006	\$0.04
		50-5065-27102	Interest Revenue		2019	\$4.62
					2018	\$4.00
					2017	\$2.93
					2016	\$4.14
					2014	\$0.07
					2013	\$0.03
					2012	\$0.05
					2011	\$0.02
					2009	\$0.02
					2008	\$0.08
					2007	\$0.06
		E0 E00E 27402	Defined Interest Devenue		2006	\$0.04
		50-5065-27103	Refund Interest Revenue		2020	(\$0.97)
				Fund	Total:	\$365.37
				District	Total:	\$365.37
				Totals by Year:	2020	(\$0.97)
					2019	\$277.37
					2018	\$46.44
					2017	\$19.92
					2016	\$21.60
					2015	\$0.02
					2014	\$0.25
					2013	\$0.08
					2012	\$0.13
					2011	\$0.08
					2009	\$0.05
					2008	\$0.19
					2007	\$0.13
					2007	\$0.08
			L		2000	φυ.υδ



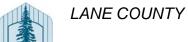
Fund Revenue Distribution For Period

District	Fund	Account	Description		Year	Period Revenue
BAILEY	SPENCE	R RURAL FIRE PROTECTION DIS				
	60-6004	BAILEY SPENCER RFPD				
		60-6004-27101	Revenue		2019	\$296.23
					2018	\$46.58
					2017	\$18.19
					2016	\$17.65
				2015	\$0.02	
					2014	\$0.18
					2013	\$0.05
					2012	\$0.09
					2011	\$0.06
					2009	\$0.03
					2008	\$0.11
					2007	\$0.08
					2006	\$0.04
		60-6004-27102	Interest Revenue		2019	\$5.02
					2018	\$4.40
					2017	\$3.14
					2016	\$4.16
					2014	\$0.07
					2013	\$0.03
					2012	\$0.05
					2011	\$0.02
					2009	\$0.03
					2008	\$0.08
					2007	\$0.07
					2006	\$0.04
		60-6004-27103	Refund Interest Revenue		2020	(\$1.06)
				Fund	l Total:	\$395.36
				District	Total:	\$395.36
				Totals by Year:	2020	(\$1.06)
					2019	\$301.25
					2018	\$50.98
					2017	\$21.33
					2016	\$21.81
					2015	\$0.02
					2014	\$0.25
					2013	\$0.08
					2012	\$0.14
					2011	\$0.08
					2009	\$0.06
					2009	\$0.19
					2007	\$0.19
					2007	l l
					2000	\$0.08



Fund Revenue Distribution For Period

District Fund	Account	Description	Year	Period Revenue
OBURG RURAL	L FIRE PROTECTION DISTRICT			
60-6008	8 COBURG RFPD			
	60-6008-27101	Revenue	2019	\$1,399.00
			2018	\$210.33
			2017	\$68.96
			2016	\$67.19
			2015	\$0.09
			2014	\$0.69
			2013	\$0.19
			2012	\$0.36
			2011	\$0.20
			2010	\$0.01
			2009	\$0.14
			2008	\$0.44
			2007	\$0.33
			2006	\$0.18
			2002	\$0.01
	60-6008-27102	Interest Revenue	2019	\$23.64
			2018	\$19.79
			2017	\$11.89
			2016	\$15.85
			2015	\$0.03
			2014	\$0.24
			2013	\$0.08
			2012	\$0.19
			2011	\$0.11
			2010	\$0.01
			2009	\$0.10
			2008	\$0.36
			2007	\$0.28
			2006	\$0.17
			2002	\$0.01
	60-6008-27103	Refund Interest Revenue	2020	(\$5.02
			Fund Total:	\$1,815.85
62-6008		_		.
	62-6008-27101	Revenue	2017	\$8.79
			2016	\$7.65
			2014	\$0.09
			2013	\$0.03
			2012	\$0.06
			2011	\$0.03
			2009	\$0.03
			2008	\$0.09
			2007	\$0.07
	00 0000 07400	Interest Bases	2006	\$0.04
	62-6008-27102	Interest Revenue	2017	\$1.5
			2016	\$1.79
			2014	\$0.05
			2013	\$0.0
			2012	\$0.03
			2011	\$0.02
			2009 2008	\$0.02 \$0.06



From 06-01-2020 To 06-15-2020

Period Revenue	Year	Description	Account	Fund	District
\$0.06	2007	Interest Revenue	62-6008-27102		
\$0.04	2006				
\$20.47	Fund Total:				
\$1,836.32	District Total:				
(\$5.02)	Totals by Year: 2020				
\$1,422.64	2019				
\$230.12	2018				
\$91.15	2017				
\$92.48	2016				
\$0.12	2015				
\$1.07	2014				
\$0.31	2013				
\$0.64	2012				
\$0.36	2011				
\$0.02	2010				
\$0.29	2009				
\$0.95	2008				
\$0.74	2007				
\$0.43	2006				
;	2015 2014 2013 2012 2011 2010 2009 2008 2007				

\$0.02

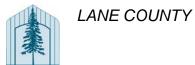
2002




LANE COUNTY

Fund Revenue Distribution For Period

District Fund Account	Description	Year	Period Revenue
CRESWELL RURAL FIRE PROTECTION DISTRICT			
60-6012 CRESWELL RFPD			
60-6012-27101	Revenue	2002	\$0.01
60-6012-27102	Interest Revenue	2002	\$0.02
		Fund Total:	\$0.03
		District Total:	\$0.03
		Totals by Year: 2002	\$0.03



District Fund	Account	Description	Year	Period Revenue
	L FIRE PROTECTION DISTRICT			
60-602				
	60-6020-27101	Revenue	2019	
			2018	
			2017	
			2016	
			2015	
			2014	
			2013	
			2012	
			2011	
			2010	
			2009	
			2008	
			2007	
			2006	
			2002	
	60-6020-27102	Interest Revenue	2019	
			2018	
			2017	
			2016	
			2015	
			2014	
			2013	
			2012	
			2011	
			2010	
			2009	
			2008	
			2007	
			2006	
		54.44.	2002	
	60-6020-27103	Refund Interest Revenue	2020	
			Fund Tota	l: \$997.92
			District Tota	!: \$997.92
			Totals by Year: 2020	
			2019	
			2018	\$127.37
			2017	\$54.80
			2016	
			2015	
			2014	
			2013	
			2012	
			2011	
			2010	
			2009	
			l l	
			2008	
			2007	
			2006	
			2002	\$0.02



District Fund	I Account	Description		Year	Period Revenue
EUGENE RUR	AL FIRE PROTECTION DISTRICT 1				
60-60	28 EUGENE RFPD 1				
	60-6028-27101	Revenue		2019	\$810.75
				2018	\$127.47
				2017	\$49.84
				2016	\$48.92
				2015	\$0.04
				2014	\$0.49
				2013	\$0.13
				2012	\$0.21
				2011	\$0.09
				2010	\$0.01
				2009	\$0.07
				2008	\$0.24
				2007	\$0.22
				2006	\$0.12
				2002	\$0.01
	60-6028-27102	Interest Revenue		2019	\$13.70
				2018	\$11.99
				2017	\$8.60
				2016 2015	\$11.55 \$0.01
				2013	\$0.20
				2014	\$0.20 \$0.06
				2013	\$0.11
				2012	\$0.06
				2009	\$0.06
				2008	\$0.22
				2007	\$0.19
				2006	\$0.11
				2002	\$0.01
	60-6028-27103	Refund Interest Revenue		2020	(\$2.91)
			Fund	d Total:	\$1,082.57
			Distric		\$1,082.57
			Totals by Year:		(\$2.91)
				2019	\$824.45
				2018	\$139.46
				2017	\$58.44
				2016	\$60.47
				2015	\$0.05
				2014	\$0.69
				2013	\$0.19
				2012	\$0.32
				2011	\$0.15
				2010	\$0.01
				2009	\$0.13
				2008	\$0.46
				2007	\$0.41
				2006	\$0.23
				2002	\$0.02



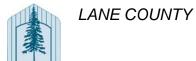
LANE COUNTY

Fund Revenue Distribution For Period

District	Fund	Account	Description		Year	Period Revenue
GOSHEN	N RURAL	FIRE PROTECTION DISTRICT				
	60-6032	2 GOSHEN RFPD				
		60-6032-27101	Revenue		2019	\$1,417.26
					2018	\$221.99
					2017	\$88.10
					2016	\$87.50
					2015	\$0.12
					2014	\$0.91
					2013	\$0.27
					2012 2011	\$0.47 \$0.20
					2011	\$0.20 \$0.01
					2009	\$0.14
					2009	\$0.44
					2007	\$0.33
					2006	\$0.17
					2002	\$0.01
		60-6032-27102	Interest Revenue		2019	\$23.98
					2018	\$20.90
					2017	\$15.20
					2016	\$20.66
					2015	\$0.03
					2014	\$0.34
					2013	\$0.12
					2012	\$0.25
					2011	\$0.11
					2010	\$0.01
					2009	\$0.10
					2008	\$0.35
					2007	\$0.28
					2006	\$0.16
			5.4.44		2002	\$0.01
		60-6032-27103	Refund Interest Revenue		2020	(\$5.09)
				Fund	d Total:	\$1,895.33
				Distric	t Total:	\$1,895.33
				Totals by Year:	2020	(\$5.09)
					2019	\$1,441.24
					2018	\$242.89
					2017	\$103.30
					2016	\$108.16
					2015	\$0.15
					2014	\$1.25
					2013	\$0.39
					2012	\$0.72
					2011	\$0.31
					2010	\$0.02
					2009	\$0.24
					2008	\$0.79
					2007	\$0.61
					2006	\$0.33
					2002	\$0.02
						•



District	Fund	Account	Description		Year	Period Revenue
HAZELD	ELL RUF	RAL FIRE PROTECTION DISTRICT				
	60-6034	HAZELDELL RFPD				
		1	Revenue		2019	\$332.04
					2018	\$52.10
					2017	\$20.71
					2016	\$20.32
					2015	\$0.02
					2014	\$0.15
					2013	\$0.05
					2012	\$0.10
					2011	\$0.06
					2009	\$0.04
					2008	\$0.13
					2007	\$0.09
					2006	\$0.05
		60-6034-27102	Interest Revenue		2019	\$5.60
					2018	\$4.91
					2017	\$3.58
					2016	\$4.78
					2014	\$0.05
					2013	\$0.03
					2012	\$0.06
					2011	\$0.03
					2009	\$0.03
					2008	\$0.11
					2007	\$0.08
					2006	\$0.05
		60-6034-27103	Refund Interest Revenue		2020	(\$1.19)
				Fund	l Total:	\$443.98
				Distric	t Total:	\$443.98
				Totals by Year:	2020	(\$1.19)
					2019	\$337.64
					2018	\$57.01
					2017	\$24.29
					2016	\$25.10
					2015	\$0.02
					2014	\$0.20
					2013	\$0.08
					2012	\$0.16
					2011	\$0.09
					2009	\$0.07
					2009	\$0.24
					2008	\$0.24 \$0.17
					2007	\$0.17
					2000	φυ.10



District	Fund	Account	Description		Year	Period Revenue
JUNCTI	ON CITY	RURAL FIRE PROTECTION DIST				
	60-6036	JUNCTION CITY RFPD				
		60-6036-27101	Revenue		2019	\$2,848.57
					2018	\$436.13
					2017	\$169.77
					2016	\$165.29
					2015	\$0.22
					2014	\$2.15
					2013	\$0.65
					2012	\$1.15
					2011	\$0.43
					2010	\$0.03
					2009	\$0.31
					2008	\$0.94
					2007	\$0.77
					2006	\$0.40
					2002	\$0.02
		60-6036-27102	Interest Revenue		2019	\$48.16
					2018	\$41.05
					2017	\$29.30
					2016	\$39.00
					2015	\$0.05
					2014	\$0.81
					2013	\$0.30
					2012	\$0.62
					2011	\$0.26
					2010	\$0.02
					2009	\$0.22
					2008	\$0.79
					2007	\$0.65
					2006	\$0.38
					2002	\$0.02
		60-6036-27103	Refund Interest Revenue		2020	(\$10.22)
				Fund	Total:	\$3,778.24
				District	Total:	\$3,778.24
				Totals by Year:	2020	(\$10.22)
					2019	\$2,896.73
					2018	\$477.18
					2017	\$199.07
					2016	\$204.29
					2015	\$0.27
					2014	\$2.96
					2013	\$0.95
					2012	\$1.77
					2012	\$0.69
					2010	\$0.05
					2009	\$0.53
					2008	\$1.73
					2007	\$1.42
					2006	\$0.78
					2002	\$0.04



District	Fund	Account	Description	Year	Period Revenue
LAKE C	REEK RU	JRAL FIRE PROTECTION DIST			
	60-6039	LAKE CREEK RFPD			
		60-6039-27101	Revenue	2019	\$249.43
				2018	\$38.71
				2017	\$15.75
				2016	\$15.74
				2015	\$0.01
				2014	\$0.16
				2013	\$0.04
				2012	\$0.08
				2011	\$0.04
				2009	\$0.03
				2008	\$0.10
				2007	\$0.07
			_	2006	\$0.04
		60-6039-27102	Interest Revenue	2019	\$4.22
				2018	\$3.64
				2017	\$2.71
				2016	\$3.70
				2014	\$0.07
				2013	\$0.03
				2012	\$0.04
				2011	\$0.02
				2009	\$0.02
				2008	\$0.06
				2007	\$0.06 \$0.04
		60 6020 27402	Refund Interest Revenue	2006 2020	\$0.04
		60-6039-27103	Refund Interest Revenue		(\$0.90)
				Fund Total	\$333.91
				District Total	\$333.91
				Totals by Year: 2020	(\$0.90)
				2019	\$253.65
				2018	\$42.35
				2017	\$18.46
				2016	\$19.44
				2015	\$0.01
				2014	\$0.23
				2013	\$0.07
				2012	\$0.12
				2012	\$0.06
				2009	\$0.05
				2008	\$0.16
				2007	\$0.13
				2006	\$0.08



LANE COUNTY

Fund Revenue Distribution For Period

District	Fund	Account	Description	Year	Period Revenue
LANE FI	IRE AUTI	HORITY			
	60-6030	LANE COUNTY FIRE DISTRICT #1			
		60-6030-27101	Revenue	2016	\$339.24
				2015	\$0.42
				2014	\$3.56
				2013	\$1.06
				2012	\$1.82
				2011	\$1.00
				2010	\$0.06
				2009	\$0.68
				2008	\$2.13
				2007	\$1.54
				2006	\$0.84
				2002	\$0.06
		60-6030-27102	Interest Revenue	2016	\$80.08
				2015	\$0.14
				2014	\$1.33
				2013	\$0.48
				2012	\$0.97
				2011	\$0.59
				2010	\$0.04
				2009	\$0.50
				2008	\$1.73
				2007	\$1.35
				2006	\$0.80
				2002	\$0.07
				Fund Total:	\$440.49
	60-6040		_		4
		60-6040-27101	Revenue	2019	\$9,799.73
				2018	\$1,538.70
				2017	\$610.13
				2016	\$251.21
				2015	\$0.30
				2014	\$2.42
				2013	\$0.74
				2012	\$1.24
				2011	\$0.66
				2010	\$0.04
				2009	\$0.48
				2008	\$1.45 \$4.08
				2007	\$1.08 \$0.50
				2006	\$0.59
		60 6040 27402	Interest Payanus	2002	\$0.04 \$165.69
		60-6040-27102	Interest Revenue	2019	\$165.68 \$144.83
				2018	\$144.82 \$105.25
				2017 2016	\$105.25 \$50.30
				2015	\$59.30 \$0.10
				2015	\$0.10 \$0.91
				2013	\$0.33
				2013	\$0.66
					\$0.40
				2011 2010	\$0.40 \$0.03
				2010	φυ.υ3



District Fur	d Account	Description	Year	Period Revenue
	60-6040-27102	Interest Revenue	2009	\$0.36
			2008	\$1.22
			2007	\$0.94
			2006	\$0.56
			2002	\$0.05
	60-6040-27103	Refund Interest Revenue	2020	(\$35.17)
			Fund Total:	\$12,654.25
			District Total:	\$13,094.74
			Totals by Year: 2020	(\$35.17)
			2019	\$9,965.41
			2018	\$1,683.52
			2017	\$715.38
			2016	\$729.83
			2015	\$0.96
			2014	\$8.22
			2013	\$2.61
			2012	\$4.69
			2011	\$2.65
			2010	\$0.17
			2009	\$2.02
			2008	\$6.53
			2007	\$4.91
			2006	\$2.79
			2002	\$0.22




Fund Revenue Distribution For Period From 06-01-2020 To 06-15-2020

District	Fund	Account	Description		Year	Period Revenue
LORANE		FIRE PROTECTION DISTRICT				
	60-6042	LORANE RFPD				
		60-6042-27101	Revenue		2019	\$222.93
					2018	\$35.61
					2017	\$14.06
					2016	\$15.66
					2015	\$0.01
					2014	\$0.17
					2013	\$0.05
					2012	\$0.08
					2011	\$0.06
					2009	\$0.03
					2008	\$0.15
					2007	\$0.11
					2006	\$0.06
		60-6042-27102	Interest Revenue		2019	\$3.76
					2018	\$3.35
					2017	\$2.42
					2016	\$3.70
					2014	\$0.07
					2013	\$0.03
					2012	\$0.05
					2011	\$0.03
					2009	\$0.03
					2008	\$0.13
					2007	\$0.10
					2006	\$0.06
		00 00 40 074 00	Defend Heleman Develope		2002	\$0.01
		60-6042-27103	Refund Interest Revenue		2020	(\$0.80)
				Fund	d Total:	\$301.92
				Distric	t Total:	\$301.92
				Totals by Year:	2020	(\$0.80)
					2019	\$226.69
					2018	\$38.96
					2017	\$16.48
					2016	\$19.36
					2015	\$0.01
					2014	\$0.24
					2013	\$0.08
					2012	\$0.13
					2011	\$0.09
					2009	\$0.06
					2009	\$0.08
					2007	\$0.21
					2006	\$0.12
					2002	\$0.01



Fund Revenue Distribution For Period

District Fund	Account	Description		Year	Period Revenue
	FIRE PROTECTION DISTRICT				
60-6044					
	60-6044-27101	Revenue		2019	\$1,024.70
				2018	\$159.10
				2017	\$62.93
				2016	\$61.14
				2015	\$0.08
				2014	\$0.62
				2013	\$0.18
				2012	\$0.34
				2011	\$0.18
				2010	\$0.01
				2009	\$0.14
				2008	\$0.44
				2007	\$0.33
				2006	\$0.19
		<u>-</u>		2002	\$0.01
	60-6044-27102	Interest Revenue		2019	\$17.30
				2018	\$14.98
				2017	\$10.88
				2016	\$14.44
				2015	\$0.02
				2014	\$0.24
				2013	\$0.08
				2012	\$0.17
				2011	\$0.10
				2010	\$0.01
				2009	\$0.10
				2008	\$0.36
				2007	\$0.29
				2006	\$0.17
	CO CO 44 07400	Defined Interest Devenue		2002	\$0.02
	60-6044-27103	Refund Interest Revenue		2020	(\$3.67)
				d Total:	\$1,365.88
			Distric	t Total:	\$1,365.88
			Totals by Year:		(\$3.67)
				2019	\$1,042.00
				2018	\$174.08
				2017	\$73.81
				2016	\$75.58
				2015	\$0.10
				2014	\$0.86
				2013	\$0.26
				2012	\$0.51
				2011	\$0.28
				2010	\$0.02
				2009	\$0.24
				2009	\$0.24
				2007	\$0.62
				2006	\$0.36
				2002	\$0.03



District	Fund	Account	Description		Year	Period Revenue
MAPLET	TON FIRE	DEPARTMENT				
	60-6060	MAPLETON FIRE DISTRICT				
		60-6060-27101	Revenue		2019	\$188.60
					2018	\$30.13
					2017	\$17.68
					2016	\$17.68
					2015	\$0.02
					2014	\$0.18
					2013	\$0.05
					2012	\$0.09
					2011	\$0.06
					2009	\$0.04
					2008	\$0.11
					2007	\$0.08
					2006	\$0.03
		60-6060-27102	Interest Revenue		2019	\$3.17
					2018	\$2.83
					2017	\$3.04
					2016	\$4.16
					2014	\$0.07
					2013	\$0.03
					2012	\$0.05
					2011	\$0.03
					2009	\$0.03
					2008	\$0.10
					2007	\$0.07
		60-6060-27103	Defund Interest Devenue		2006 2020	\$0.03
		60-6060-27103	Refund Interest Revenue			(\$0.68)
				Fund	l Total:	\$267.68
				District	Total:	\$267.68
				Totals by Year:	2020	(\$0.68)
					2019	\$191.77
					2018	\$32.96
					2017	\$20.72
					2016	\$21.84
					2015	\$0.02
					2014	\$0.25
					2013	\$0.08
					2012	\$0.14
					2012	\$0.09
					2009	\$0.07
					2008	\$0.07 \$0.21
					2007	\$0.15
					2006	\$0.06



LANE COUNTY

Fund Revenue Distribution For Period

District	Fund	Account	Description		Year	Period Revenue
MCKEN		AL FIRE PROTECTION DISTRICT				
	60-6072	2 MCKENZIE RFPD				
		60-6072-27101	Revenue		2019	\$3,082.41
					2018	\$484.83
					2017	\$191.60
					2016	\$188.72
					2015	\$0.23
					2014	\$1.98
					2013	\$0.60
					2012	\$1.03
					2011	\$0.56
					2010	\$0.03
					2009	\$0.43
					2008	\$1.33
					2007	\$0.97
					2006	\$0.54
					2002	\$0.04
		60-6072-27102	Interest Revenue		2019	\$52.12
					2018	\$45.63
					2017	\$33.05
					2016	\$44.55
					2015	\$0.08
					2014	\$0.74
					2013	\$0.27
					2012	\$0.54
					2011	\$0.34
					2010	\$0.02
					2009	\$0.31
					2008	\$1.08
					2007	\$0.85
					2006	\$0.51
					2002	\$0.05
		60-6072-27103	Refund Interest Revenue		2020	(\$11.05)
				Fund	l Total:	\$4,124.39
				Distric	t Total:	\$4,124.39
				Totals by Year:		(\$11.05)
					2019	\$3,134.53
					2018	\$530.46
					2017	\$224.65
					2016	\$233.27
					2015	\$0.31
					2014	\$2.72
					2013	\$0.87
					2012	\$1.57
					2011	\$0.90
					2010	\$0.05
					2009	\$0.74
					2008	\$2.41
					2007	\$1.82
					2006	\$1.05
					2002	\$0.09



LANE COUNTY

Fund Revenue Distribution For Period

District	Fund	Account	Description		Year	Period Revenue
MOHAW		EY RURAL FIRE PROTECTION DIST				
	60-6045		_			A ==
		60-6045-27101	Revenue		2019	\$1,669.76
					2018	\$259.77
					2017	\$84.40
					2016	\$82.23
					2015	\$0.10
					2014	\$0.85
					2013	\$0.26
					2012	\$0.43
					2011	\$0.24
					2010	\$0.01
					2009	\$0.16
					2008	\$0.63
					2007	\$0.46
					2006	\$0.26
		00 00 45 07400	Latera at Day as a second		2002	\$0.02
		60-6045-27102	Interest Revenue		2019	\$28.21
					2018	\$24.45 \$44.56
					2017 2016	\$14.56
						\$19.41
					2015 2014	\$0.03
					2014	\$0.31
					2013	\$0.11 \$0.23
					2012	\$0.23 \$0.14
					2011	\$0.14 \$0.01
					2009	\$0.01 \$0.12
					2009	\$0.12 \$0.51
					2008	\$0.51 \$0.41
					2007	\$0.41 \$0.25
					2002	\$0.23 \$0.02
		60-6045-27103	Refund Interest Revenue		2020	(\$5.99)
				Fund	I Total:	\$2,182.36
				Distric	t Total:	\$2,182.36
				Totals by Year:	2020	(\$5.99)
					2019	\$1,697.97
					2018	\$284.22
					2017	\$98.96
					2016	\$101.64
					2015	\$0.13
					2014	\$1.16
					2013	\$0.37
					2012	\$0.66
					2012	\$0.38
					2010	\$0.02
					2009	\$0.28
					2008	\$1.14
					2007	\$0.87
					2006	\$0.51
					2002	\$0.04



Fund Revenue Distribution For Period

District	Fund A	Account	Description		Year	Period Revenue
MONRO	E RURAL F	FIRE PROTECTION DISTRICT 5J				
	60-6046	MONROE RFPD				
	6	60-6046-27101	Revenue		2019	\$63.02
					2018	\$10.31
					2017	\$4.10
					2016	\$4.10
					2014	\$0.05
					2013	\$0.01
					2012	\$0.02
					2011	\$0.01
					2009	\$0.01
					2008	\$0.02
					2007	\$0.02
					2006	\$0.01
	6	60-6046-27102	Interest Revenue		2019	\$1.06
					2018	\$0.99
					2017	\$0.72
					2016	\$0.99
					2014	\$0.02
					2012	\$0.01
					2009	\$0.01
					2008	\$0.02
					2007	\$0.02
	,	20.0040.07400	Defendation of December		2006	\$0.01
	(60-6046-27103	Refund Interest Revenue		2020	(\$0.23)
				Fund	Total:	\$85.30
				District	Total:	\$85.30
				Totals by Year:	2020	(\$0.23)
					2019	\$64.08
					2018	\$11.30
					2017	\$4.82
					2016	\$5.09
					2014	\$0.07
					2013	\$0.01
					2012	\$0.03
					2011	\$0.01
					2009	\$0.02
					2008	\$0.04
					2007	\$0.04
					2006	\$0.02



LANE COUNTY

Fund Revenue Distribution For Period

District	Fund	Account	Description	Year	Period Revenue
OREGO	N DEPT.	OF FORESTRY			
	55-0000	OREGON DEPT. OF FORESTRY	•		
		55-0000-27101	Revenue	2019	\$575.72
				2018	\$94.42
				2017	\$29.72
				2016	\$29.51
				2015	\$0.03
				2014	\$0.32
				2013	\$0.11
				2012	\$0.18
				2011	\$0.09
				2010	\$0.01
				2009	\$0.07
				2008	\$0.23
				2007	\$0.15
				2006	\$0.08
				2002	\$0.01
		55-0000-27102	Interest Revenue	2019	\$9.72
				2018	\$8.88
				2017	\$5.12
				2016	\$6.98
				2015	\$0.01
				2014	\$0.12
				2013	\$0.04
				2012	\$0.10
				2011	\$0.06
				2009	\$0.05
				2008	\$0.20
				2007	\$0.13
				2006	\$0.08
				2002	\$0.01
		55-0000-27103	Refund Interest Revenue	2020	(\$2.06)
		33 333 2		Fund Total:	
	55-000°	OREGON DEPT. OF FORESTRY	•	Fund Total:	\$760.09
	00 000	55-0001-27101	Revenue	2019	\$705.12
		33-0001 27 101	Revende	2018	\$114.30
				2017	\$30.72
				2016	\$31.03
				2015	\$0.03
				2014	\$0.34
				2013	\$0.10
				2012	\$0.18
				2012	\$0.09
				2010	\$0.09 \$0.01
				2010	\$0.07
				2009	\$0.37
				2007	\$0.37 \$0.14
				2007	\$0.14 \$0.08
				2006	\$0.08 \$0.01
		55 0001 27102	Interest Revenue		
		55-0001-27102	Interest Revenue	2019	\$11.93 \$10.75
				2018	\$10.75
				2017	\$5.31 \$7.33
				2016	\$7.33



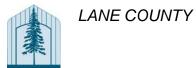
LANE COUNTY

Fund Revenue Distribution For Period

District	Fund	Account	Description	Year	Period Revenue
		55-0001-27102	Interest Revenue	2015	\$0.01
				2014	\$0.13
				2013	\$0.04
				2012	\$0.10
				2011	\$0.06
				2009	\$0.06
				2008	\$0.25
				2007	\$0.13
				2006	\$0.08
				2002	\$0.01
		55-0001-27103	Refund Interest Revenue	2020	(\$2.52)
		30 3001 27 100	Northia microst Novembe		
	55-0002	OREGON DEPT. OF FORESTRY		Fund Total:	\$916.26
	33-0002	55-0002-27101	Revenue	2019	\$980.45
		35 3552 2		2018	\$138.04
				2017	\$61.47
				2016	\$59.60
				2015	\$0.08
				2014	\$0.64
				2013	\$0.19
				2012	\$0.33
				2011	\$0.18
				2010	\$0.01
				2009	\$0.13
				2008	\$0.44
				2007	\$0.29
				2006	\$0.17
				2002	\$0.01
		55-0002-27102	Interest Revenue	2019	\$16.57
		33 3332 21 132		2018	\$12.98
				2017	\$10.61
					\$10.01 \$14.07
				2016	
				2015	\$0.02
				2014	\$0.24
				2013	\$0.08
				2012	\$0.17
				2011	\$0.10
				2010	\$0.01
				2009	\$0.09
				2008	\$0.35
				2007	\$0.26
				2006	\$0.16
				2002	\$0.02
		55-0002-27103	Refund Interest Revenue	2020	(\$3.52)
				Fund Total:	\$1,294.24
	55-0003	OREGON DEPT. OF FORESTRY			
		55-0003-27101	Revenue	2019	\$1,276.55
				2018	\$183.04
				2017	\$75.58
				2016	\$76.57
				2015	\$0.09
				2014	\$0.80
				2013	\$0.25



District	Fund	Account	Description	Year	Period Revenue
		55-0003-27101	Revenue	2012	\$0.43
				2011	\$0.24
				2010	\$0.02
				2009	\$0.17
				2008	\$0.81
				2007	\$0.33
				2006	\$0.19
				2002	\$0.01
		55-0003-27102	Interest Revenue	2019	\$21.59
				2018	\$17.23
				2017	\$13.05
				2016	\$18.09
				2015	\$0.03
				2014	\$0.29
				2013 2012	\$0.11 \$0.23
				2012	\$0.23 \$0.14
				2010	\$0.14
				2009	\$0.12
				2008	\$0.56
				2007	\$0.29
				2006	\$0.18
				2002	\$0.02
		55-0003-27103	Refund Interest Revenue	2020	(\$4.59)
				Fund Total:	\$1,682.43
				District Total:	\$4,653.02
				Totals by Year: 2020	(\$12.69)
				2019	\$3,597.65
				2018	\$579.64
				2017	\$231.58
				2016	\$243.18
				2015	\$0.30
				2014	\$2.88
				2013	\$0.92
				2012	\$1.72
				2011	\$0.96
				2010	\$0.07
				2009	\$0.76
				2008	\$3.21
				2007	\$1.72
				2006	\$1.02
				2002	\$0.10
				2002	φυ.10



Fund Revenue Distribution For Period

District	Fund	Account	Description		Year	Period Revenue
PLEASA	NT HILL	RURAL FIRE PROTECTION DIST				
	60-6048	B PLEASANT HILL RFPD				
		60-6048-27101	Revenue		2019	\$832.75
					2018	\$130.39
					2017	\$52.69
					2016	\$51.30
					2015	\$0.04
					2014	\$0.53
					2013	\$0.15
					2012	\$0.27
					2011	\$0.16
					2010	\$0.01
					2009	\$0.10
					2008	\$0.30
					2007	\$0.22
					2006	\$0.12
					2002	\$0.01
		60-6048-27102	Interest Revenue		2019	\$14.08
					2018	\$12.26
					2017	\$9.10
					2016	\$12.13
					2015	\$0.01
					2014	\$0.20
					2013	\$0.07
					2012	\$0.14
					2011	\$0.08
					2010	\$0.01
					2009	\$0.07
					2008	\$0.26
					2007	\$0.19
					2006	\$0.12
					2002	\$0.01
		60-6048-27103	Refund Interest Revenue		2020	(\$2.98)
				Fund	l Total:	\$1,114.79
				Distric	t Total:	\$1,114.79
				Totals by Year:	2020	(\$2.98)
					2019	\$846.83
					2018	\$142.65
					2017	\$61.79
					2016	\$63.43
					2015	\$0.05
					2014	\$0.73
					2013	\$0.22
					2012	\$0.41
					2011	\$0.24
					2010	\$0.02
					2009	\$0.17
					2009	
						\$0.56
					2007	\$0.41
					2006	\$0.24
					2002	\$0.02



District F	und Account	Description	Year	Period Revenue
	ARA RURAL FIRE PROTECTION DIST			
60	0-6052 SANTA CLARA RFPD			
	60-6052-27101	Revenue	2019	\$2,214.17
			2018	\$348.24
			2017	\$138.16
			2016	\$136.44
			2015	\$0.16
			2014	\$1.01
			2013	\$0.48
			2012	\$0.82
			2011	\$0.45
			2010	\$0.03
			2009	\$0.31
			2008	\$0.62
			2007	\$0.46
			2006	\$0.26
			2002	\$0.02
	60-6052-27102	Interest Revenue	2019	\$37.45
			2018	\$32.78
			2017	\$23.84
			2016	\$32.18
			2015	\$0.04
			2014	\$0.37
			2013	\$0.21
			2012	\$0.44
			2011	\$0.26
			2010	\$0.02
			2009	\$0.23
			2008	\$0.49
			2007	\$0.40
			2006	\$0.24
		5 () () ()	2002	\$0.02
	60-6052-27103	Refund Interest Revenue	2020	(\$7.95)
			Fund Total:	\$2,962.65
			District Total:	\$2,962.65
			Totals by Year: 2020	(\$7.95)
			2019	\$2,251.62
			2018	\$381.02
			2017	\$162.00
			2016	\$168.62
			2015	\$0.20
			2014	\$1.38
			2013	\$0.69
			2012	\$1.26
			2012	\$0.71
			2010	\$0.05
			2009	\$0.54
			2008	\$1.11
			2007	\$0.86
			2006	\$0.50
			2002	\$0.04



Fund Revenue Distribution For Period

District	Fund	Account	Description		Year	Period Revenue
SIUSLAV	W VALLE	Y FIRE & RESCUE				
	60-6056	SIUSLAW VALLEY FIRE & RESCUE				
		60-6056-27101	Revenue		2019	\$5,600.72
					2018	\$645.93
					2017	\$253.36
					2016	\$249.82
					2015	\$0.30
					2014	\$2.65
					2013	\$0.66
					2012	\$1.09
					2011	\$0.59
					2010	\$0.03
					2009	\$0.33
					2008	\$1.05
					2007	\$0.76
					2006	\$0.41
					2002	\$0.03
		60-6056-27102	Interest Revenue		2019	\$94.68
					2018	\$60.78
					2017	\$43.71
					2016	\$58.98
					2015	\$0.10
					2014	\$1.00
					2013	\$0.30
					2012	\$0.58
					2011	\$0.35
					2010	\$0.02
					2009	\$0.24
					2008	\$0.84
					2007	\$0.65
					2006	\$0.39
		00 0050 07400	Defendation of December		2002	\$0.03
		60-6056-27103	Refund Interest Revenue		2020	(\$20.10)
				Fund	l Total:	\$7,000.28
				Distric	t Total:	\$7,000.28
				Totals by Year:	2020	(\$20.10)
					2019	\$5,695.40
					2018	\$706.71
					2017	\$297.07
					2016	\$308.80
					2015	\$0.40
					2014	\$3.65
					2013	\$0.96
					2012	\$1.67
					2011	\$0.94
					2010	\$0.05
					2009	\$0.57
					2008	\$1.89
					2007	\$1.41
					2006	\$0.80
					2002	\$0.06




District	Fund	Account	Description		Year	Period Revenue
SOUTH		DUNTY FIRE & RESCUE				
	60-6065					
		60-6065-27101	Revenue		2019	\$7,523.13
					2018	\$1,191.04
					2017	\$472.30
					2016	\$462.37
					2015	\$0.46
					2014	\$3.95
					2013	\$1.18
					2012	\$1.45
					2011	\$0.78
					2010	\$0.05
					2009	\$0.55
					2008	\$1.67
					2007	\$1.21
					2006	\$0.66
		60-6065-27102	Interest Revenue		2019	\$127.20
					2018	\$112.10
					2017	\$81.48
					2016	\$109.14
					2015	\$0.15
					2014	\$1.48
					2013	\$0.54
					2012	\$0.76
					2011	\$0.46
					2010	\$0.03
					2009	\$0.40
					2008	\$1.37
					2007	\$1.06
					2006	\$0.63
		60-6065-27103	Refund Interest Revenue		2020	(\$27.00)
				Fund	d Total:	\$10,070.60
				Distric	t Total:	\$10,070.60
				Totals by Year:	2020	(\$27.00)
					2019	\$7,650.33
					2018	\$1,303.14
					2017	\$553.78
					2016	\$571.51
					2015	\$0.61
					2014	\$5.43
					2013	\$1.72
					2013	\$2.21
					2012	\$2.21 \$1.24
					2011	\$0.08
					2009	\$0.95
					2008	\$3.04
					2007	\$2.27
					2006	\$1.29



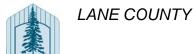
Fund Revenue Distribution For Period

District Fund	Account	Description	Year	Period Revenue
SOUTHERN LAN	IE COUNTY FIRE PROTECTION DIS			_
60-606	4 SOUTHERN LANE COUNTY FIRE PR	OTECTION DISTRICT		
	60-6064-27101	Revenue	2002	\$0.02
	60-6064-27102	Interest Revenue	2002	\$0.02
			Fund Total:	\$0.04
			District Total:	\$0.04
			Totals by Year: 2002	\$0.04




Fund Revenue Distribution For Period

District Fund Account	Description	Year	Period Revenue
SWISSHOME DEADWOOD RUI 60-6068 SWISSHOI	RAL FIRE PROTECTION ME DEADWOOD RFPD		
60-6068-2710		2019	\$160.18
		2018	\$19.60
		2017	\$7.85
		2016	\$7.72
		2014	\$0.07
		2013	\$0.03
		2012	\$0.04
		2011	\$0.02
		2009	\$0.02
		2008	\$0.05
		2007	\$0.04
		2006	\$0.02
60-6068-2710	02 Interest Revenue		\$2.70
		2018	\$1.83
		2017	\$1.34
		2016	\$1.82
		2014	\$0.02
		2013	\$0.01
		2012	\$0.02
		2011	\$0.01
		2009 2008	\$0.01 \$0.04
		2006	\$0.04 \$0.04
		2007	\$0.04 \$0.02
60-6068-2710	03 Refund Interest F		(\$0.58)
		Fund Total:	-
		District Total:	\$202.92
		Totals by Year: 2020	(\$0.58)
		2019	\$162.88
		2018	\$21.43
		2017	\$9.19
		2016	\$9.54
		2014	\$0.09
		2013	\$0.04
		2012	\$0.04
		2012	\$0.03
		2009	\$0.03
		2008	\$0.09
		2007	\$0.08
		2006	\$0.04

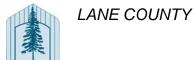


District	Fund	Account	Description		Year	Period Revenue
UPPER	MCKENZ	IE RURAL FIRE PROTECTION DIS				_
	60-6075	UPPER MCKENZIE RFPD				
		60-6075-27101	Revenue		2019	\$499.08
					2018	\$78.03
					2017	\$31.68
					2016	\$31.32
					2015	\$0.03
					2014	\$0.32
					2013	\$0.09
					2012	\$0.12
					2011	\$0.06
					2009	\$0.04
					2008	\$0.11
					2007	\$0.08
		00 0075 07400	Interest Devenue		2006	\$0.03
		60-6075-27102	Interest Revenue		2019	\$8.42
					2018	\$7.34 \$5.46
					2017 2016	\$5.46 \$7.39
					2015	\$0.01
					2013	\$0.12
					2013	\$0.04
					2012	\$0.06
					2011	\$0.03
					2009	\$0.03
					2008	\$0.10
					2007	\$0.07
					2006	\$0.03
		60-6075-27103	Refund Interest Revenue		2020	(\$1.78)
				Fund	l Total:	\$668.31
				District	t Total:	\$668.31
				Totals by Year:	2020	(\$1.78)
				-	2019	\$507.50
					2018	\$85.37
					2017	\$37.14
					2016	\$38.71
					2015	\$0.04
					2014	\$0.44
					2013	\$0.13
					2012	\$0.18
					2011	\$0.09
					2009	\$0.07
					2008	\$0.21
					2007	\$0.15
					2006	\$0.06
						ψ0.00



Fund Revenue Distribution For Period

District	Fund	Account	Description		Year	Period Revenue
WILLAK	ENZIE R	URAL FIRE PROTECTION DIST				
	60-6080	WILLAKENZIE RFPD				
		60-6080-27101	Revenue		2019	\$1,207.43
					2018	\$189.62
					2017	\$75.07
					2016	\$73.94
					2015	\$0.09
					2014	\$0.81
					2013	\$0.26
					2012	\$0.43
					2011	\$0.24
					2010	\$0.01
					2009	\$0.17
					2008	\$0.50
					2007	\$0.38 \$0.31
					2006	\$0.21
		60-6080-27102	Interest Revenue		2002	\$0.01
		60-6060-27102	Interest Revenue		2019 2018	\$20.39 \$17.85
					2017	\$17.85 \$12.96
					2016	\$17.45
					2015	\$0.03
					2014	\$0.29
					2013	\$0.11
					2012	\$0.23
					2011	\$0.14
					2010	\$0.01
					2009	\$0.12
					2008	\$0.41
					2007	\$0.33
					2006	\$0.20
					2002	\$0.02
		60-6080-27103	Refund Interest Revenue		2020	(\$4.34)
				Fund	d Total:	\$1,615.37
				Distric	t Total:	\$1,615.37
				Totals by Year:	2020	(\$4.34)
					2019	\$1,227.82
					2018	\$207.47
					2017	\$88.03
					2016	\$91.39
					2015	\$0.12
					2014	\$1.10
					2013	\$0.37
					2012	\$0.66
					2011	\$0.38
					2010	\$0.02
					2009	\$0.29
					2008	\$0.91
					2007	\$0.71
					2006	\$0.41
					2002	\$0.03
						ψ0.00



District	Fund	Account	Description		Year	Period Revenue
ZUMWA		AL FIRE PROTECTION DISTRICT				
	60-6084					
		60-6084-27101	Revenue		2019	\$661.88
					2018	\$106.51
					2017	\$41.86
					2016	\$42.40
					2015	\$0.04 \$0.43
					2014 2013	\$0.42 \$0.12
					2013	\$0.12 \$0.21
					2012	\$0.21
					2010	\$0.01
					2009	\$0.08
					2008	\$0.25
					2007	\$0.18
					2006	\$0.10
					2002	\$0.01
		60-6084-27102	Interest Revenue		2019	\$11.18
					2018	\$10.03
					2017	\$7.22
					2016	\$10.00
					2015	\$0.01
					2014	\$0.15
					2013	\$0.05
					2012	\$0.11
					2011	\$0.06
					2009	\$0.06
					2008	\$0.20
					2007	\$0.17
					2006	\$0.10 \$0.01
		60-6084-27103	Refund Interest Revenue		2002 2020	\$0.01 (\$2.37)
		60-6084-27103	Refund interest Revenue			(\$2.37)
					d Total:	\$891.16
				Distric	t Total:	\$891.16
				Totals by Year:	2020	(\$2.37)
					2019	\$673.06
					2018	\$116.54
					2017	\$49.08
					2016	\$52.40
					2015	\$0.05
					2014	\$0.57
					2013	\$0.17
					2012	\$0.32
					2011	\$0.17
					2010	\$0.01
					2009	\$0.14
					2008	\$0.45
					2007	\$0.35
					2006	\$0.20
					2002	\$0.02
						Ψ0.02



LANE COUNTY

Fund Revenue Distribution For Period

District	Fund	Account	Description		Year	Period Revenue
FERN R	IDGE LIB	RARY DISTRICT				_
	69-6925	FERN RIDGE LIBRARY DISTRICT				
		69-6925-27101	Revenue		2019	\$1,441.10
					2018	\$224.78
					2017	\$89.18
					2016	\$74.72
					2015	\$0.09
					2014	\$0.77
					2013	\$0.21
					2012 2011	\$0.38 \$0.21
					2011	\$0.01
					2009	\$0.15
					2008	\$0.47
					2007	\$0.34
					2006	\$0.19
					2002	\$0.01
		69-6925-27102	Interest Revenue		2019	\$24.37
					2018	\$21.15
					2017	\$15.41
					2016	\$17.65
					2015	\$0.03
					2014	\$0.29
					2013	\$0.09
					2012	\$0.21
					2011	\$0.11
					2010	\$0.01
					2009	\$0.11
					2008	\$0.37
					2007	\$0.30
					2006	\$0.17
		CO COOF 07400	Defined Interest Devenue		2002	\$0.01
		69-6925-27103	Refund Interest Revenue		2020	(\$5.17)
				Fund	d Total:	\$1,907.72
				Distric	t Total:	\$1,907.72
				Totals by Year:	2020	(\$5.17)
					2019	\$1,465.47
					2018	\$245.93
					2017	\$104.59
					2016	\$92.37
					2015	\$0.12
					2014	\$1.06
					2013	\$0.30
					2012	\$0.59
					2011	\$0.32
					2010	\$0.02
					2009	\$0.26
					2008	\$0.84
					2007	\$0.64
					2006	\$0.36
					2002	\$0.02
						ψ0.02



District	Fund	Account	Description		Year	Period Revenue
LANE LI	BRARY D	DISTRICT				_
	69-6950	LANE LIBRARY DISTRICT				
		69-6950-27101	Revenue		2019	\$898.11
					2018	\$140.08
					2017	\$54.56
					2016	\$53.45
					2015	\$0.05
					2014	\$0.55
					2013	\$0.16
					2012	\$0.29
					2011	\$0.16
					2010	\$0.01
					2009	\$0.11
					2008	\$0.32
					2007	\$0.22
					2006	\$0.12
		69-6950-27102	Interest Revenue		2019	\$15.19
					2018	\$13.18
					2017	\$9.42
					2016	\$12.62
					2015	\$0.01
					2014	\$0.21
					2013	\$0.07
					2012	\$0.15
					2011	\$0.09
					2010	\$0.01
					2009	\$0.08
					2008	\$0.27
					2007	\$0.19
					2006	\$0.12
		69-6950-27103	Refund Interest Revenue		2020	(\$3.22)
		30 3000 2. 100		Funa	l Total:	·
					_	\$1,196.58
				Distric	t Total:	\$1,196.58
				Totals by Year:	2020	(\$3.22)
					2019	\$913.30
					2018	\$153.26
					2017	\$63.98
					2016	\$66.07
					2015	\$0.06
					2014	\$0.76
					2014	\$0.78
					2012	\$0.44
					2011	\$0.25
					2010	\$0.02
					2009	\$0.19
					2008	\$0.59
					2007	\$0.41
					2006	\$0.24



Fund Revenue Distribution For Period

District	Fund	Account	Description		Year	Period Revenue
SIUSLAV		C LIBRARY DISTRICT				
	69-6975					
		69-6975-27101	Revenue		2019	\$2,077.58
					2018	\$323.38
					2017	\$127.92
					2016	\$125.79
					2015	\$0.16
					2014	\$1.34
					2013	\$0.41
					2012	\$0.71
					2011	\$0.38
					2010	\$0.02
					2009	\$0.26
					2008	\$0.94
					2007	\$0.69
					2006	\$0.38
					2002	\$0.03
		69-6975-27102	Interest Revenue		2019	\$35.13
					2018	\$30.44
					2017	\$22.07
					2016	\$29.68
					2015	\$0.04
					2014	\$0.50
					2013	\$0.18
					2012	\$0.38
					2011	\$0.23
					2010	\$0.02
					2009	\$0.20
					2008	\$0.76
					2007	\$0.60
					2006	\$0.36
					2002	\$0.03
		69-6975-27103	Refund Interest Revenue		2020	(\$7.46)
				Fund	d Total:	\$2,773.15
				Distric	t Total:	\$2,773.15
				Totals by Year:	2020	(\$7.46)
					2019	\$2,112.71
					2018	\$353.82
					2017	\$149.99
					2016	\$155.47
					2015	\$0.20
					2014	\$1.84
					2013	\$0.59
					2012	\$1.09
					2011	\$0.61
					2010	\$0.04
					2009	\$0.46
					2008	\$1.70
					2007	\$1.29
					2006	\$0.74
					2002	\$0.06



LANE COUNTY

Fund Revenue Distribution For Period

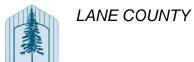
District	Fund	Account	Description	Year	Period Revenue
RIVER F		RK & RECREATION DISTRICT			
	70-7010		REATION DISTRICT		
		70-7010-27101	Revenue	2019	
				2018	
				2017	\$250.74
				2016	
				2015	
				2014	
				2013	
				2012	
				2011	
				2010	
				2009	
				2008	
				2007	
				2006	
				2002	
		70-7010-27102	Interest Revenue	2019	
				2018	
				2017	
				2016	
				2015	
				2014	
				2013	
				2012	
				2011	
				2010	
				2009	
				2008	
				2007	
				2006	
				2002	
		70-7010-27103	Refund Interest Revenue	2020	
				Fund Total	\$5,394.79
				District Total	\$5,394.79
				Totals by Year: 2020	
				2019	\$4,095.52
				2018	\$696.30
				2017	\$294.02
				2016	\$306.67
				2015	\$0.40
				2014	
				2013	
				2012	
				2011	
				2010	
				2009	
				2008	
				2007	
				2006	
				2002	\$0.11



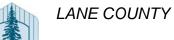
LANE COUNTY

Fund Revenue Distribution For Period

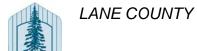
District	Fund	Account	Description		Year	Period Revenue
WILLAM		PARK & RECREATION DISTRICT				
	70-7020	WILLAMALANE PARK & RECREATION	ON DISTRICT			
		70-7020-27101	Revenue		2019	\$23,753.04
					2018	\$3,762.28
					2017	\$1,495.97
					2016	\$1,487.77
					2015	\$1.82
					2014	\$16.35
					2013	\$5.00
					2012	\$7.15
					2011	\$3.88
					2010	\$0.24
					2009	\$2.68
					2008	\$8.69
					2007	\$6.53
					2006	\$3.57
			<u>-</u>		2002	\$0.27
		70-7020-27102	Interest Revenue		2019	\$401.56
					2018	\$354.10
					2017	\$258.08
					2016	\$351.20
					2015	\$0.58
					2014	\$6.12
					2013	\$2.23
					2012	\$3.80
					2011	\$2.28
					2010	\$0.16
					2009	\$1.96
					2008	\$7.12
					2007	\$5.67
					2006	\$3.38
		70 7000 07400	Defined Interest Devenue		2002	\$0.34
		70-7020-27103	Refund Interest Revenue		2020	(\$85.25)
					l Total:	\$31,868.57
				Distric	t Total:	\$31,868.57
				Totals by Year:		(\$85.25)
					2019	\$24,154.60
					2018	\$4,116.38
					2017	\$1,754.05
					2016	\$1,838.97
					2015	\$2.40
					2014	\$22.47
					2013	\$7.23
					2012	\$10.95
					2011	\$6.16
					2010	\$0.40
					2009	\$0.40 \$4.64
					2008	\$15.81 \$13.30
					2007	\$12.20
					2006	\$6.95
					2002	\$0.61



District	Fund	Account	Description	Year	Period Revenue
ALSEA S	SCHOOL	DISTRICT 7J			
	45-4114	ALSEA SCHOOL DISTRICT 7J			
		45-4114-27101	Revenue	2019	\$20.41
				2018	\$3.18
				2017	\$1.26
				2016	\$1.24
				2014	\$0.01
				2012	\$0.01
		45-4114-27102	Interest Revenue	2019	\$0.53
				2018	\$0.46
				2017	\$0.34
				2016	\$0.46
				2012	\$0.01
				2006	\$0.01
		45-4114-27103	Refund Interest Revenue	2020	(\$0.07)
				Fund Total:	\$27.85
				District Total:	\$27.85
				Totals by Year: 2020	(\$0.07)
				2019	\$20.94
				2018	\$3.64
				2017	\$1.60
				2016	\$1.70
				2014	\$0.01
				2012	\$0.02
				2006	\$0.01



District	Fund	Account	Description	Year	Period Revenue
BETHEL	ссноо	L DISTRICT 52			_
	45-4052	BETHEL SCHOOL DISTRICT 52			
		45-4052-27101	Revenue	2019	\$34,016.08
				2018	\$5,305.55
				2017	\$2,061.56
				2016	\$1,973.48
				2015	\$3.25
				2014	\$27.60
				2013	\$8.19
				2012	\$14.32
				2011	\$7.76
				2010	\$0.49
				2009	\$6.21
				2008	\$19.47
				2007	\$13.59
				2006	\$7.48
				2002	\$0.56
		45-4052-27102	Interest Revenue	2019	\$898.81
				2018	\$780.49
				2017	\$555.88
				2016	\$728.60
				2015	\$1.60
				2014	\$16.16
				2013	\$5.73
				2012	\$11.91
				2011	\$7.14
				2010	\$0.51
				2009	\$7.11
				2008	\$24.38
				2007	\$18.48
				2006	\$11.07
				2002	\$1.06
		45-4052-27103	Refund Interest Revenue	2020	(\$122.06)
				Fund Total:	\$46,412.46
	47-4521	BETHEL SCHOOL DISTRICT 52 BON	D		
		47-4521-27101	Revenue	2019	\$10,625.83
				2018	\$1,641.98
				2017	\$658.70
				2016	\$637.64
		47-4521-27102	Interest Revenue	2019	\$280.76
				2018	\$241.53
				2017	\$177.62
				2016	\$235.41
		47-4521-27103	Refund Interest Revenue	2020	(\$38.13)
				Fund Total:	\$14,461.34



Fund Revenue Distribution For Period

From 06-01-2020 To 06-15-2020

District	Fund	Account	Description		Year	Period Revenue
				Distric	t Total:	\$60,873.80
				Totals by Year:	2020	(\$160.19)
					2019	\$45,821.48
					2018	\$7,969.55
					2017	\$3,453.76
					2016	\$3,575.13
					2015	\$4.85
					2014	\$43.76
					2013	\$13.92
					2012	\$26.23
					2011	\$14.90
					2010	\$1.00
					2009	\$13.32
					2008	\$43.85
					2007	\$32.07

2006

2002

\$18.55

\$1.62



Fund Revenue Distribution For Period

District	Fund	Account	Description		Year	Period Revenue
BLACHL	Y SCHO	OL DISTRICT 90				_
	45-4090					
		45-4090-27101	Revenue		2019	\$642.27
					2018	\$98.67
					2017	\$39.13
					2016	\$38.49
					2015	\$0.04
					2014 2013	\$0.40
					2013	\$0.11 \$0.21
					2012	\$0.21 \$0.11
					2010	\$0.01
					2009	\$0.08
					2008	\$0.25
					2007	\$0.17
					2006	\$0.10
					2002	\$0.01
		45-4090-27102	Interest Revenue		2019	\$16.95
					2018	\$14.52
					2017	\$10.54
					2016	\$14.21
					2015	\$0.02
					2014	\$0.24
					2013	\$0.08
					2012	\$0.17
					2011	\$0.10
					2010	\$0.01
					2009	\$0.09
					2008	\$0.33
					2007	\$0.26
					2006	\$0.15
		45 4000 07400	B (11 / 15		2002	\$0.01
		45-4090-27103	Refund Interest Revenue		2020	(\$2.30)
				Fund	d Total:	\$875.43
				Distric	t Total:	\$875.43
				Totals by Year:	2020	(\$2.30)
					2019	\$659.22
					2018	\$113.19
					2017	\$49.67
					2016	\$52.70
					2015	\$0.06
					2014	\$0.64
					2013	\$0.19
					2012	\$0.38
					2011	\$0.21
					2010	\$0.02
					2009	\$0.17
					2008	\$0.58
					2007	\$0.43
					2006	\$0.25
					2002	\$0.02
					- *	40.0 2



LANE COUNTY

Fund Revenue Distribution For Period

District Fund	Account	Description		Year	Period Revenue
CRESWELL SCI	HOOL DISTRICT 40				
45-404	0 CRESWELL SCHOOL DISTRICT 40				
	45-4040-27101	Revenue		2019	\$10,285.12
				2018	\$1,661.12
				2017	\$655.29
				2016	\$715.44
				2015	\$0.87
				2014	\$7.69
				2013	\$2.32
				2012	\$3.99
				2011	\$2.19
				2010	\$0.14 \$1.40
				2009 2008	\$1.49 \$4.77
				2008	\$3.36
				2007	\$1.50 \$1.50
				2002	\$0.11
	45-4040-27102	Interest Revenue		2019	\$271.74
	40 4040 27 102	interest revenue		2018	\$244.37
				2017	\$176.70
				2016	\$264.15
				2015	\$0.42
				2014	\$4.50
				2013	\$1.60
				2012	\$3.33
				2011	\$2.01
				2010	\$0.14
				2009	\$1.71
				2008	\$5.99
				2007	\$4.56
				2006	\$2.23
				2002	\$0.21
	45-4040-27103	Refund Interest Revenue		2020	(\$36.91)
			Fund	d Total:	\$14,292.15
			Distric	t Total:	\$14,292.15
			Totals by Year:	2020	(\$36.91)
				2019	\$10,556.86
				2018	\$1,905.49
				2017	\$831.99
				2016	\$979.59
				2015	\$1.29
				2014	\$12.19
				2013	\$3.92
				2012	\$7.32
				2011	\$4.20
				2010	\$0.28
				2009	\$3.20
				2008	\$10.76
				2007	\$7.92
				2006	\$3.73
				2002	\$0.32
				v=	ψ0.02



Fund Revenue Distribution For Period

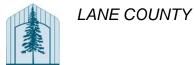
District	Fund	Account	Description	•	Year	Period Revenue
CROW-	APPLEG	ATE-LORANE SCHOOL DISTR	RICT 66			
	45-406	6 CROW-APPLEGATE-LOR	ANE SCHOOL DISTRICT 66			
		45-4066-27101	Revenue	2	2019	\$3,593.77
				2	2018	\$559.60
				2	2017	\$212.43
				2	2016	\$177.88
				2	2015	\$0.22
				2	2014	\$1.78
				2	2013	\$0.53
				2	2012	\$0.91
				2	2011	\$0.54
				2	2010	\$0.04
				2	2009	\$0.40
				2	2008	\$1.30
				2	2007	\$0.95
				2	2006	\$0.52
				2	2002	\$0.04
		45-4066-27102	Interest Revenue	2	2019	\$94.94
				2	2018	\$82.31
				2	2017	\$57.28
				2	2016	\$65.67
				2	2015	\$0.10
				2	2014	\$1.04
				2	2013	\$0.37
				2	2012	\$0.75
				2	2011	\$0.50
					2010	\$0.04
				2	2009	\$0.46
				2	2008	\$1.65
				2	2007	\$1.29
				2	2006	\$0.77
				2	2002	\$0.08
		45-4066-27103	Refund Interest Revenue		2020	(\$12.90)
				Fund 1	Total:	\$4,845.26
				District 1	Total:	\$4,845.26
				Totals by Year: 2		(\$12.90)
					2019	\$3,688.71
					2018	\$641.91
				2	2017	\$269.71
					2016	\$243.55
					2015	\$0.32
					2014	\$2.82
					2013	\$0.90
					2012	\$1.66
					2012	\$1.04
					2010	\$0.08
					2009	\$0.86
					2008	\$2.95
					2007	\$2.24
					2006	\$1.29
				-		\$0.12



LANE COUNTY

Fund Revenue Distribution For Period

District	Fund	Account	Description		Year	Period Revenue
EUGENE	SCHOO	L DISTRICT 4J				
	45-4004	EUGENE SCHOOL DISTRICT 4J				
		45-4004-27101	Revenue		2019	\$258,606.57
					2018	\$37,144.90
					2017	\$14,343.66
					2016	\$13,834.38
					2015	\$16.88
					2014	\$142.52
					2013	\$41.72
					2012	\$67.08
					2011	\$38.46
					2010	\$2.49
					2009	\$29.60
					2008 2007	\$90.00 \$66.16
					2007	\$37.10
					2002	\$2.41
		45-4004-27102	Interest Revenue		2002	\$6,833.18
		43-4004-27 102	interest Nevertue		2019	\$5,464.23
					2017	\$3,867.64
					2016	\$5,107.56
					2015	\$8.26
					2014	\$83.51
					2013	\$29.09
					2012	\$55.75
					2011	\$35.41
					2010	\$2.58
					2009	\$33.89
					2008	\$114.64
					2007	\$89.90
					2006	\$54.92
					2002	\$4.57
		45-4004-27103	Refund Interest Revenue		2020	(\$928.03)
				Fund	d Total:	\$345,321.03
				Distric	t Total:	\$345,321.03
				Totals by Year:	2020	(\$928.03)
					2019	\$265,439.75
					2018	\$42,609.13
					2017	\$18,211.30
					2016	\$18,941.94
					2015	\$25.14
					2014	\$226.03
					2013	\$70.81
					2012	\$122.83
					2011	\$73.87
					2010	\$5.07
					2009	\$63.49
					2008	\$204.64
					2007	\$156.06
					2007	\$92.02
					2002	\$6.98
					2002	ψ0.00



Fund Revenue Distribution For Period

District	Fund	Account	Description		Year	Period Revenue
FERN R	IDGE SC	HOOL DISTRICT 28J				
	45-4028	FERN RIDGE SCHOOL DISTRICT 28J				
		45-4028-27101	Revenue		2019	\$13,550.75
					2018	\$2,104.10
					2017	\$827.75
					2016	\$803.97
					2015	\$0.98
					2014	\$8.37
					2013	\$2.54
					2012	\$4.31
					2011	\$2.38
					2010	\$0.15
					2009	\$1.61
					2008	\$5.03
					2007	\$3.52
					2006	\$2.02
					2002	\$0.14
		45-4028-27102	Interest Revenue		2019	\$358.04
					2018	\$309.54
					2017	\$223.21
					2016	\$296.80
					2015	\$0.50
					2014	\$4.92
					2013	\$1.77
					2012	\$3.59
					2011	\$2.19
					2010	\$0.15
					2009	\$1.85
					2008	\$6.31
					2007	\$4.80
					2006	\$2.99
		45 4000 07400	Defendablement Demonstra		2002	\$0.27
		45-4028-27103	Refund Interest Revenue		2020	(\$48.63)
					l Total:	\$18,485.92
				Distric	t Total:	\$18,485.92
				Totals by Year:		(\$48.63)
					2019	\$13,908.79
					2018	\$2,413.64
					2017	\$1,050.96
					2016	\$1,100.77
					2015	\$1.48
					2014	\$13.29
					2013	\$4.31
					2012	\$7.90
					2011	\$4.57
					2010	\$0.30
					2009	\$3.46
					2008	\$11.34
					2007	\$8.32
						\$5.01
					2006 2002	
					2002	\$0.41



District	Fund	Account	Description	Year	Period Revenue
HARRIS	BURG S	CHOOL DISTRICT 7			
	45-415	5 HARRISBURG SCHOOL DISTRICT			
		45-4155-27101	Revenue	2019	\$377.64
				2018	\$76.09
				2017	\$29.00
				2016	\$28.55
				2015	\$0.03
				2014	\$0.30
				2013	\$0.08
				2012	\$0.15
				2011	\$0.08
				2010	\$0.01
				2009	\$0.06
				2008	\$0.19
				2007	\$0.13
				2006	\$0.08
				2002	\$0.01
		45-4155-27102	Interest Revenue	2019	\$9.97
				2018	\$11.18
				2017	\$7.82
				2016	\$10.54
				2015	\$0.01
				2014	\$0.17
				2013	\$0.06
				2012	\$0.13
				2011	\$0.08
				2010	\$0.01
				2009	\$0.07
				2008	\$0.24
				2007	\$0.19
				2006	\$0.12
				2002	\$0.01
		45-4155-27103	Refund Interest Revenue	2020	(\$1.35)
				Fund Total:	\$551.65
	47-411°	1 HARRISBURG SCHOOL DISTRICT			
		47-4111-27101	Revenue	2019	\$140.60
		47-4111-27102	Interest Revenue	2019	\$3.70
		47-4111-27103	Refund Interest Revenue	2020	(\$0.51)
				Fund Total:	\$143.79



From 06-01-2020 To 06-15-2020

District Fund Account Description Year **Period Revenue** \$695.44 **District Total:** 2020 Totals by Year: (\$1.86) 2019 \$531.91 2018 \$87.27 2017 \$36.82 2016 \$39.09 2015 \$0.04 2014 \$0.47 2013 \$0.14 2012 \$0.28 2011 \$0.16 2010 \$0.02 2009 \$0.13 2008 \$0.43 2007 \$0.32

2006

2002

\$0.20

\$0.02



Fund Revenue Distribution For Period

JUNCTION CITY SCHOOL DISTRICT 69 45-4069 JUNCTION CITY SCHOOL DISTRICT 69 45-4069-27101 Revenue 2019 2018 2017 2016 2015 2014	\$14,824.29 \$2,298.41 \$901.33 \$880.29 \$0.80 \$6.79
45-4069-27101 Revenue 2019 2018 2017 2016 2015	\$2,298.41 \$901.33 \$880.29 \$0.80
2018 2017 2016 2015	\$2,298.41 \$901.33 \$880.29 \$0.80
2017 2016 2015	\$901.33 \$880.29 \$0.80
2016 2015	\$880.29 \$0.80
2015	\$0.80
2014	\$6.79
2013	\$1.97
2012	\$3.38
2011	\$1.85
2010	\$0.12
2009	\$1.31
2008	\$4.03
2007	\$2.89
2006	\$1.58
2002	\$0.15
45-4069-27102 Interest Revenue 2019	\$391.68
2018	\$338.11
2017	\$243.03
2016	\$325.00
2015	\$0.40
2014	\$3.98
2013	\$1.37
2012	\$2.82
2011	\$1.70
2010	\$0.12
2009	\$1.49
2008	\$5.09
2007	\$3.92
2006	\$2.34
2002	\$0.28
45-4069-27103 Refund Interest Revenue 2020	(\$53.20)
Fund Total:	\$20,197.32
District Total:	\$20,197.32
Totals by Year: 2020	(\$53.20)
2019	\$15,215.97
2018	\$2,636.52
2017	\$1,144.36
2016	\$1,205.29
2015	\$1.20
2014	\$10.77
2013	\$3.34
2012	\$6.20
2011	\$3.55
2010	\$0.24
2009	\$2.80
	l l
2008	\$9.12
2007	\$6.81
2006	\$3.92
2002	\$0.43



LANE COUNTY

Fund Revenue Distribution For Period

District Fund	Account	Description		Year	Period Revenue
LANE COMMUNI	TY COLLEGE				
48-4180	LANE COMMUNITY COLLEGE				
	48-4180-27101	Revenue		2019	\$58,010.48
				2018	\$9,114.61
				2017	\$3,586.75
				2016	\$3,480.53
				2015	\$4.17
				2014	\$37.30
				2013	\$11.16
				2012	\$19.26
				2011	\$10.71
				2010	\$0.66
				2009 2008	\$7.34 \$22.78
				2008	\$22.76 \$16.01
				2007	\$8.96
				2002	\$0.66
	48-4180-27102	Interest Revenue		2019	\$1,532.81
	40 4100 27 102	interest revenue		2018	\$1,340.83
				2017	\$967.14
				2016	\$1,285.00
				2015	\$2.04
				2014	\$21.86
				2013	\$7.78
				2012	\$16.01
				2011	\$9.85
				2010	\$0.68
				2009	\$8.41
				2008	\$28.59
				2007	\$21.75
				2006	\$13.27
				2002	\$1.26
	48-4180-27103	Refund Interest Revenue		2020	(\$208.17)
			Fund	d Total:	\$79,380.49
			Distric	t Total:	\$79,380.49
			Totals by Year:	2020	(\$208.17)
				2019	\$59,543.29
				2018	\$10,455.44
				2017	\$4,553.89
				2016	\$4,765.53
				2015	\$6.21
				2014	\$59.16
				2013	\$18.94
				2012	\$35.27
				2011	\$20.56
				2010	\$1.34
				2009	\$15.75
				2008	\$51.37
				2007	\$37.76
				2006	\$22.23
				2002	\$1.92
				<u>-</u>	Ţ3 <u>Z</u>



LANE COUNTY


Fund Revenue Distribution For Period

District	Fund	Account	Description		Year	Period Revenue
LANE E		ON SERVICE DISTRICT				
	05-0000					
		05-0000-27101	Revenue		2019	\$15,290.73
					2018	\$2,390.77
					2017	\$939.02
					2016	\$915.31
					2015	\$1.11
					2014	\$9.58
					2013	\$2.84
					2012	\$4.92
					2011	\$2.69
					2010	\$0.17
					2009	\$1.91
					2008	\$5.82
					2007	\$4.29
					2006	\$2.34
		05 0000 07400			2002	\$0.16
		05-0000-27102	Interest Revenue		2019	\$404.03
					2018	\$351.68
					2017	\$253.20
					2016	\$337.95
					2015	\$0.54
					2014	\$5.61 \$4.00
					2013	\$1.99
					2012	\$4.09
					2011	\$2.48
					2010	\$0.18
					2009	\$2.19
					2008	\$7.41
					2007	\$5.82
					2006	\$3.47
		05-0000-27103	Refund Interest Revenue		2002 2020	\$0.32 (\$54.86)
		00 0000 27 100	Refund interest Revenue	Fund	I Total:	\$20,897.76
				Distric		\$20,897.76
				Totals by Year:		(\$54.86)
					2019	\$15,694.76
					2018	\$2,742.45
					2017	\$1,192.22
					2016	\$1,253.26
					2015	\$1.65
					2014	\$15.19
					2013	\$4.83
					2012	\$9.01
					2011	\$5.17
					2010	\$0.35
					2009	\$4.10
					2008	\$13.23
					2007	\$10.11
					2006	\$5.81
					2002	\$0.48
					2002	φυ.40



Fund Revenue Distribution For Period

District	Fund	Account	Description	,	Year	Period Revenue
LINCOL		TY SCHOOL DISTRICT 143				
	45-4143					
		45-4143-27101	Revenue		2019	\$502.41
					2018	\$81.05
					2017	\$31.94
					2016	\$31.37
					2015	\$0.03
					2014	\$0.32
					2013	\$0.09
					2012	\$0.16
					2011	\$0.09
					2010	\$0.01
					2009	\$0.07
					2008	\$0.21
					2007	\$0.14
					2006	\$0.08
					2002	\$0.01
		45-4143-27102	Interest Revenue		2019	\$13.28
					2018	\$11.92
					2017	\$8.61
					2016	\$11.61
					2015	\$0.01
					2014	\$0.20
					2013	\$0.07
					2012	\$0.14
					2011	\$0.09
					2010	\$0.01
					2009	\$0.08
					2008	\$0.27
					2007	\$0.19
					2006	\$0.12
			B () 11 B		2002	\$0.01
		45-4143-27103	Refund Interest Revenue		2020	(\$1.80)
				Fund 1	Γotal:	\$692.79
				District 1	Γotal:	\$692.79
				Totals by Year: 2	2020	(\$1.80)
				2	2019	\$515.69
				2	2018	\$92.97
					2017	\$40.55
					2016	\$42.98
					2015	\$0.04
					2014	\$0.52
					2013	\$0.16
					2012	\$0.30
					2011	\$0.18
					2010	\$0.02
					2009	\$0.02
					2008	\$0.48
					2007	\$0.33
					2006	\$0.20
				2	2002	\$0.02



Fund Revenue Distribution For Period From 06-01-2020 To 06-15-2020

District Fu	nd Account	Description		Year	Period Revenue
LINN-BENTO	ON-LINCOLN ESD				
45	-4170 LINN-BENTON-LINCOLN E	ESD			
	45-4170-27101	Revenue		2019	\$61.52
				2018	\$9.70
				2017	\$3.82
				2016	\$3.78
				2014	\$0.05
				2013	\$0.01
				2012	\$0.02
				2011	\$0.01
				2009	\$0.01
				2008	\$0.02
				2007	\$0.02
				2006	\$0.01
	45-4170-27102	Interest Revenue		2019	\$1.62
				2018	\$1.43
				2017	\$1.05
				2016	\$1.40
				2014	\$0.02
				2013	\$0.01
				2012	\$0.02
				2011	\$0.01
				2009	\$0.01
				2008	\$0.02
				2007	\$0.02
	4F 4470 27402	Defund Interest Devenue		2006	\$0.01
	45-4170-27103	Refund Interest Revenue		2020	(\$0.22)
			Fund	l Total:	\$84.37
			Distric	t Total:	\$84.37
			Totals by Year:	2020	(\$0.22)
				2019	\$63.14
				2018	\$11.13
				2017	\$4.87
				2016	\$5.18
				2014	\$0.07
				2013	\$0.02
				2012	\$0.04
				2011	\$0.02
				2009	\$0.02
				2008	\$0.04
				2007	\$0.04
				2006	\$0.02



LANE COUNTY


Fund Revenue Distribution For Period

District Fund	Account	Description		Year	Period Revenue
LOWELL SCHOO	DL DISTRICT 71				
45-4071	LOWELL SCHOOL DISTRICT 71				
	45-4071-27101	Revenue		2019	\$3,015.50
				2018	\$467.37
				2017	\$151.56
				2016	\$140.16
				2015	\$0.16
				2014	\$1.41
				2013	\$0.43
				2012 2011	\$0.77 \$0.41
				2011	\$0.41
				2010	\$0.29
				2009	\$0.29
				2007	\$0.90 \$0.67
				2006	\$0.36
				2002	\$0.03
	45-4071-27102	Interest Revenue		2019	\$79.67
	10 1011 21 102	interest revenue		2018	\$68.74
				2017	\$40.86
				2016	\$51.75
				2015	\$0.09
				2014	\$0.83
				2013	\$0.30
				2012	\$0.64
				2011	\$0.37
				2010	\$0.03
				2009	\$0.34
				2008	\$1.15
				2007	\$0.91
				2006	\$0.54
				2002	\$0.05
	45-4071-27103	Refund Interest Revenue		2020	(\$10.82)
			Fund	d Total:	\$4,015.50
			Distric	t Total:	\$4,015.50
			Totals by Year:	2020	(\$10.82)
				2019	\$3,095.17
				2018	\$536.11
				2017	\$192.42
				2016	\$191.91
				2015	\$0.25
				2014	\$2.24
				2013	\$0.73
				2012	\$1.41
				2011	\$0.78
				2010	\$0.06
				2009	\$0.63
				2008	\$2.05
				2007	\$1.58
				2006	\$0.90
				2002	\$0.08
					ψ0.00



Fund Revenue Distribution For Period From 06-01-2020 To 06-15-2020

District	Fund	Account	Description		Year	Period Revenue
MAPLET	TON SCH	OOL DISTRICT 32				
	45-4032	MAPLETON SCHOOL DISTRICT 32				
		45-4032-27101	Revenue		2019	\$1,801.79
					2018	\$279.55
					2017	\$110.72
					2016	\$107.86
					2015	\$0.10
					2014	\$0.86
					2013	\$0.27
					2012 2011	\$0.47 \$0.25
					2011	\$0.25 \$0.02
					2009	\$0.19
					2009	\$0.61
					2007	\$0.44
					2006	\$0.24
					2002	\$0.02
		45-4032-27102	Interest Revenue		2019	\$47.62
					2018	\$41.13
					2017	\$29.86
					2016	\$39.82
					2015	\$0.04
					2014	\$0.51
					2013	\$0.18
					2012	\$0.39
					2011	\$0.24
					2010	\$0.02
					2009	\$0.22
					2008	\$0.76
					2007	\$0.59
					2006	\$0.36
					2002	\$0.03
		45-4032-27103	Refund Interest Revenue		2020	(\$6.47)
				Fund	d Total:	\$2,458.69
				Distric	t Total:	\$2,458.69
				Totals by Year:	2020	(\$6.47)
					2019	\$1,849.41
					2018	\$320.68
					2017	\$140.58
					2016	\$147.68
					2015	\$0.14
					2014	\$1.37
					2013	\$0.45
					2012	\$0.86
					2011	\$0.49
					2010	\$0.04
					2009	\$0.41
					2008	\$1.37
					2007	\$1.03
					2006	\$0.60
					2002	\$0.05
						ψ0.00

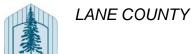


District	Fund	Account	Description		Year	Period Revenue
MARCO	LA SCHO	OOL DISTRICT 79J			_	
	45-4079	MARCOLA SCHOOL DISTRICT 79J				
		45-4079-27101	Revenue		2019	\$2,661.10
					2018	\$413.39
					2017	\$161.66
					2016	\$158.86
					2015	\$0.19
					2014	\$1.13
					2013	\$0.34
					2012	\$0.59
					2011	\$0.31
					2010	\$0.02
					2009	\$0.21
					2008	\$0.68
					2007	\$0.48
					2006	\$0.27
					2002	\$0.02
		45-4079-27102	Interest Revenue		2019	\$70.32
					2018	\$60.81
					2017	\$43.57
					2016	\$58.67
					2015	\$0.10
					2014	\$0.67
					2013	\$0.23
					2012	\$0.48
					2011	\$0.28
					2010	\$0.02
					2009	\$0.24
					2008	\$0.84
					2007	\$0.65
					2006	\$0.40
			5.4.44		2002	\$0.04
		45-4079-27103	Refund Interest Revenue		2020	(\$9.54)
				Fund	d Total:	\$3,627.03
				Distric	t Total:	\$3,627.03
				Totals by Year:		(\$9.54)
					2019	\$2,731.42
					2018	\$474.20
					2017	\$205.23
					2016	\$217.53
					2015	\$0.29
					2014	\$1.80
					2013	\$0.57
					2012	\$1.07
					2011	\$0.59
					2010	\$0.04
					2009	\$0.04 \$0.45
					2008	\$1.52
					2007	\$1.13
					2006	\$0.67
					2002	\$0.06



Fund Revenue Distribution For Period

District Fund	Account	Description		Year	Period Revenue
MCKENZIE SC	HOOL DISTRICT 68				
45-40	68 MCKENZIE SCHOOL DISTRICT 68				
	45-4068-27101	Revenue		2019	\$3,788.35
				2018	\$597.15
				2017	\$234.66
				2016	\$330.62
				2015	\$0.41
				2014	\$3.49 \$1.06
				2013 2012	\$1.06 \$1.85
				2012	\$0.97
				2010	\$0.06
				2009	\$0.68
				2008	\$2.11
				2007	\$1.58
				2006	\$0.86
				2002	\$0.06
	45-4068-27102	Interest Revenue		2019	\$100.10
				2018	\$87.85
				2017	\$63.29
				2016	\$122.07
				2015	\$0.19
				2014	\$2.05
				2013	\$0.74
				2012	\$1.54
				2011	\$0.89
				2010	\$0.06
				2009	\$0.78
				2008	\$2.70
				2007	\$2.15
				2006	\$1.27
	4F 4060 27402	Defund Interest Devenue		2002	\$0.12
	45-4068-27103	Refund Interest Revenue		2020	(\$13.60)
			Fund	d Total:	\$5,336.11
			Distric	t Total:	\$5,336.11
			Totals by Year:	2020	(\$13.60)
				2019	\$3,888.45
				2018	\$685.00
				2017	\$297.95
				2016	\$452.69
				2015	\$0.60
				2014	\$5.54
				2013	\$1.80
				2012	\$3.39
				2011	\$1.86
				2010	\$0.12
				2009	\$1.46
				2008	\$4.81
				2007	\$3.73
				2007	\$2.13
				2002	\$0.18
				2002	ψ0.10



Fund Revenue Distribution For Period From 06-01-2020 To 06-15-2020

District	Fund	Account	Description		Year	Period Revenue
MONRO	E SCHO	DL DISTRICT 1J				
	45-4102	MONROE SCHOOL DISTRICT 1J				
		45-4102-27101	Revenue		2019	\$162.38
					2018	\$31.37
					2017	\$7.92
					2016	\$7.85
					2014	\$0.07
					2013	\$0.03
					2012	\$0.04
					2011	\$0.02
					2009	\$0.02
					2008	\$0.04
					2007	\$0.04
					2006	\$0.02
		45-4102-27102	Interest Revenue		2019	\$4.30
					2018	\$4.64
					2017	\$2.16
					2016	\$2.89
					2014	\$0.05
					2013	\$0.01
					2012	\$0.03
					2011	\$0.02
					2009	\$0.02
					2008	\$0.06
					2007	\$0.05
					2006	\$0.03
		45-4102-27103	Refund Interest Revenue		2020	(\$0.58)
				Fund	d Total:	\$223.48
				Distric	t Total:	\$223.48
				Totals by Year:	2020	(\$0.58)
					2019	\$166.68
					2018	\$36.01
					2017	\$10.08
					2016	\$10.74
					2014	\$0.12
					2013	\$0.04
					2012	\$0.07
					2011	\$0.04
					2009	\$0.04
					2009	\$0.10
					2007	\$0.09
					2006	\$0.05



Fund Revenue Distribution For Period

District Fun	nd .	Account	Description		Year	Period Revenue
OAKRIDGE S	СНО	OL DISTRICT 76				
45-4	4076	OAKRIDGE SCHOOL DISTRICT 76				
		45-4076-27101	Revenue		2019	\$3,339.15
					2018	\$507.02
					2017	\$202.75
					2016	\$200.92
					2015	\$0.25
					2014	\$2.03
					2013	\$0.62
					2012	\$1.09
					2011 2010	\$0.54 \$0.03
					2010	\$0.45
					2009	\$1.45
					2007	\$1.00
					2006	\$0.55
					2002	\$0.04
		45-4076-27102	Interest Revenue		2019	\$88.22
					2018	\$74.59
					2017	\$54.68
					2016	\$74.18
					2015	\$0.13
					2014	\$1.19
					2013	\$0.44
					2012	\$0.91
					2011	\$0.52
					2010	\$0.04
					2009	\$0.52
					2008	\$1.82
					2007	\$1.37
					2006	\$0.81
			5.4.44		2002	\$0.08
	•	45-4076-27103	Refund Interest Revenue		2020	(\$11.99)
				Fund	d Total:	\$4,545.40
				Distric	t Total:	\$4,545.40
				Totals by Year:	2020	(\$11.99)
					2019	\$3,427.37
					2018	\$581.61
					2017	\$257.43
					2016	\$275.10
					2015	\$0.38
					2014	\$3.22
					2013	\$1.06
					2012	\$2.00
					2011	\$1.06
					2010	\$0.07
					2009	\$0.97
					2008	\$3.27
					2007	\$2.37
					2006	\$1.36
					2002	\$0.12
					<u>-</u>	40.72



Fund Revenue Distribution For Period

District	Fund	Account	Description		Year	Period Revenue
PLEASA	NT HILL	SCHOOL DISTRICT 1				_
	45-4001	PLEASANT HILL SCHOOL DISTRICT	1			
		45-4001-27101	Revenue		2019	\$8,679.57
					2018	\$1,427.23
					2017	\$551.48
					2016	\$534.90
					2015	\$0.64
					2014	\$5.33
					2013	\$1.57
					2012	\$2.72
					2011	\$1.49
					2010	\$0.10
					2009	\$1.15
					2008	\$3.46
					2007	\$2.56
					2006	\$1.48
					2002	\$0.10
		45-4001-27102	Interest Revenue		2019	\$229.31
					2018	\$209.96
					2017	\$148.72
					2016	\$197.48
					2015	\$0.31
					2014	\$3.12
					2013	\$1.10
					2012	\$2.25
					2011	\$1.38
					2010	\$0.10
					2009	\$1.32
					2008	\$4.43
					2007	\$3.49
					2006	\$2.20
					2002	\$0.19
		45-4001-27103	Refund Interest Revenue		2020	(\$31.15)
				Fund	d Total:	\$11,987.99
				Distric	t Total:	\$11,987.99
				Totals by Year:	2020	(\$31.15)
					2019	\$8,908.88
					2018	\$1,637.19
					2017	\$700.20
					2016	\$732.38
					2015	\$0.95
					2014	\$8.45
					2013	\$2.67
					2012	\$4.97
					2011	\$2.87
					2010	\$0.20
					2009	\$2.47
					2008	\$7.89
					2007	\$6.05
					2006	\$3.68
					2002	\$0.29



Fund Revenue Distribution For Period

District Fund Account	t	Description		Year	Period Revenue
SIUSLAW SCHOOL DISTR	RICT 97J				
45-4097 SIUSL	AW SCHOOL DISTRICT 97J				
45-4097-	-27101	Revenue		2019	\$17,995.75
				2018	\$3,325.69
				2017	\$1,323.88
				2016	\$1,292.24
				2015	\$1.60
				2014	\$13.59
				2013	\$4.10
				2012	\$7.15
				2011	\$3.98
				2010	\$0.26
				2009	\$2.89
				2008 2007	\$7.93 \$5.71
				2007	\$3.71 \$3.16
				2002	\$0.22
45-4097-	-27102	Interest Revenue		2002	\$475.51
43-4097	-27102	interest Nevertue		2019	\$489.25
				2017	\$356.98
				2016	\$477.09
				2015	\$0.77
				2014	\$7.97
				2013	\$2.87
				2012	\$5.93
				2011	\$3.66
				2010	\$0.27
				2009	\$3.31
				2008	\$10.02
				2007	\$7.75
				2006	\$4.68
				2002	\$0.43
45-4097-	-27103	Refund Interest Revenue		2020	(\$64.58)
			Fund	d Total:	\$25,770.06
			Distric	t Total:	\$25,770.06
			Totals by Year:	2020	(\$64.58)
				2019	\$18,471.26
				2018	\$3,814.94
				2017	\$1,680.86
				2016	\$1,769.33
				2015	\$2.37
				2014	\$21.56
				2013	\$6.97
				2012	\$13.08
				2011	\$7.64
				2010	\$0.53
				2009	\$6.20
				2008	\$17.95
				2007	\$13.46
				2007	\$7.84
				2002	\$0.65
				2002	ψ0.03



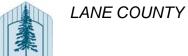
LANE COUNTY

Fund Revenue Distribution For Period

District	Fund	Account	Description		Year	Period Revenue
SOUTH	LANE SC	CHOOL DISTRICT 45J				
	45-4045	SOUTH LANE SCHOOL DISTRICT 45.	J			
		45-4045-27101	Revenue		2019	\$19,662.96
					2018	\$3,249.22
					2017	\$1,289.95
					2016	\$1,315.40
					2015	\$1.46
					2014	\$12.31
					2013	\$3.84
					2012	\$6.41
					2011	\$3.61
					2010	\$0.23
					2009	\$2.56
					2008	\$7.83
					2007	\$5.76
					2006	\$3.16
					2002	\$0.23
		45-4045-27102	Interest Revenue		2019	\$519.55
					2018	\$477.98
					2017	\$347.82
					2016	\$485.64
					2015	\$0.71
					2014 2013	\$7.21 \$2.67
					2013	\$5.33
					2012	\$3.32
					2011	\$0.24
					2009	\$2.94
					2008	\$9.98
					2007	\$7.84
					2006	\$4.69
					2002	\$0.44
		45-4045-27103	Refund Interest Revenue		2020	(\$70.57)
				Fund	d Total:	\$27,370.72
				Distric	t Total:	\$27,370.72
				Totals by Year:	2020	(\$70.57)
					2019	\$20,182.51
					2018	\$3,727.20
					2017	\$1,637.77
					2016	\$1,801.04
					2015	\$2.17
					2014	\$19.52
					2013	\$6.51
					2012	\$11.74
					2011	\$6.93
					2010	\$0.47
					2009	\$5.50
					2008	\$17.81
					2007	\$13.60
					2007	\$7.85
					2006	\$7.65 \$0.67
					2002	φυ.σ/



District	Fund	Account	Description		Year	Period Revenue
SPRING		CHOOL DISTRICT 19				
	45-4019	9 SPRINGFIELD SCHOOL DISTRICT 19				
		45-4019-27101	Revenue		2019	\$70,013.20
					2018	\$10,906.25
					2017	\$4,347.86
					2016	\$4,264.42
					2015	\$5.17
					2014	\$43.73
					2013	\$12.71
					2012	\$22.27
					2011	\$12.30
					2010	\$0.76
					2009	\$8.41
					2008	\$25.98
					2007	\$19.11
					2006	\$10.40
		45 4040 07400			2002	\$0.74
		45-4019-27102	Interest Revenue		2019	\$1,850.00
					2018	\$1,604.39 \$4,472.30
					2017	\$1,172.36 \$1,574.40
					2016 2015	\$1,574.40
					2015	\$2.52 \$25.63
					2014	\$8.87
					2013	\$18.50
					2012	\$11.31
					2010	\$0.79
					2009	\$9.63
					2008	\$33.09
					2007	\$25.95
					2006	\$15.40
					2002	\$1.40
		45-4019-27103	Refund Interest Revenue		2020	(\$251.25)
				Fund	l Total:	\$95,796.30
				Distric	t Total:	\$95,796.30
				Totals by Year:	2020	(\$251.25)
					2019	\$71,863.20
					2018	\$12,510.64
					2017	\$5,520.22
					2016	\$5,838.82
					2015	\$7.69
					2014	\$69.36
					2013	\$21.58
					2012	\$40.77
					2011	\$23.61
					2010	\$1.55
					2009	\$18.04
					2008	\$59.07
					2007	\$45.06
					2007	
						\$25.80 \$2.14
					2002	\$2.14




Fund Revenue Distribution For Period

District Fund	Account	Description		Year	Period Revenue
PORT OF SIUSLA	AW				
75-0000	PORT OF SIUSLAW				
	75-0000-27101	Revenue		2019	\$675.36
				2018	\$105.20
				2017	\$41.66
				2016	\$41.08
				2015	\$0.04
				2014	\$0.43
				2013	\$0.12
				2012	\$0.23
				2011 2010	\$0.11 \$0.01
				2010	\$0.08
				2009	\$0.06 \$0.26
				2007	\$0.26 \$0.19
				2006	\$0.10
				2002	\$0.01
	75-0000-27102	Interest Revenue		2019	\$11.42
	10 0000 21 102	miorost revolue		2018	\$9.89
				2017	\$7.19
				2016	\$9.71
				2015	\$0.01
				2014	\$0.17
				2013	\$0.05
				2012	\$0.12
				2011	\$0.08
				2010	\$0.01
				2009	\$0.06
				2008	\$0.23
				2007	\$0.17
				2006	\$0.10
				2002	\$0.01
	75-0000-27103	Refund Interest Revenue		2020	(\$2.42)
			Fund	d Total:	\$901.68
			Distric	t Total:	\$901.68
			Totals by Year:	2020	(\$2.42)
				2019	\$686.78
				2018	\$115.09
				2017	\$48.85
				2016	\$50.79
				2015	\$0.05
				2014	\$0.60
				2013	\$0.17
				2012	\$0.35
				2011	\$0.19
				2010	\$0.02
				2009	\$0.14
				2008	\$0.49
				2007	\$0.36
				2006	\$0.20
				2002	\$0.02
					¥3.3 <u>2</u>



Fund Revenue Distribution For Period

District	Fund	Account	Description		Year	Period Revenue
WESTE		AMBULANCE DISTRICT				
	65-0000					
		65-0000-27101	Revenue		2019	\$3,258.30
					2018	\$507.10
					2017	\$200.31
					2016	\$196.74
					2015	\$0.25
					2014	\$2.10
					2013	\$0.64
					2012	\$1.10
					2011	\$0.45
					2010	\$0.03
					2009	\$0.31
					2008	\$0.95
					2007	\$0.50
					2006	\$0.28
					2002	\$0.01
		65-0000-27102	Interest Revenue		2019	\$55.10
		03-0000-27102	interest ivevenue		2018	\$47.74
					2017	\$34.56
					2017	
						\$46.42
					2015	\$0.08
					2014	\$0.79
					2013	\$0.29
					2012	\$0.59
					2011	\$0.26
					2010	\$0.02
					2009	\$0.23
					2008	\$0.70
					2007	\$0.44
					2006	\$0.26
					2002	\$0.02
		65-0000-27103	Refund Interest Revenue		2020	(\$11.70)
				Fund	l Total:	\$4,344.87
				Distric	t Total:	\$4,344.87
				Totals by Year:		(\$11.70)
					2019	\$3,313.40
					2018	\$554.84
					2017	\$234.87
					2016	\$243.16
					2015	\$0.33
					2014	\$2.89
						\$0.93
					2013	
					2012	\$1.69
					2011	\$0.71
					2010	\$0.05
					2009	\$0.54
					2008	\$1.65
					2007	\$0.94
					2006	\$0.54
					2002	\$0.03
					2002	ψυ.υ3



Fund Revenue Distribution For Period

District	Fund	Account	Description	Year	Period Revenue
DEARBO	ORN ISLA	AND WATER CONTROL DISTRICT			
	68-9010	DEARBORN ISLAND WATER CONTR	ROL DISTRICT		
		68-9010-27101	Revenue	2019	\$10.26
				2018	\$1.66
				2017	\$0.68
				2016	\$1.04
				2012	\$0.01
		68-9010-27102	Interest Revenue	2019	\$0.17
				2018	\$0.15
				2017	\$0.13
				2016	\$0.25
		68-9010-27103	Refund Interest Revenue	2020	(\$0.04)
			ı	Fund Total:	\$14.31
			Dis	strict Total:	\$14.31
			Totals by Ye	ar: 2020	(\$0.04)
				2019	\$10.43
				2018	\$1.81
				2017	\$0.81
				2016	\$1.29
				2012	\$0.01



Fund Revenue Distribution For Period

District	Fund	Account	Description	Year	Period Revenue
DEXTER	SANITA	RY DISTRICT			
	74-0000	DEXTER SANITARY DISTRICT			
		74-0000-27101	Revenue	2019	\$28.12
				2018	\$3.79
				2014	\$0.02
				2012	\$0.01
				2007	\$0.02
		74-0000-27102	Interest Revenue	2019	\$0.46
				2018	\$0.36
				2007	\$0.01
		74-0000-27103	Refund Interest Revenue	2020	(\$0.10)
				Fund Total:	\$32.69
				District Total:	\$32.69
			Totals by	y Year: 2020	(\$0.10)
				2019	\$28.58
				2018	\$4.15
				2014	\$0.02
				2012	\$0.01
				2007	\$0.03




LANE COUNTY

Fund Revenue Distribution For Period

District	Fund	Account	Description	Year	Period Revenue
FERTIL	DISTRIC	CT IMPROVEMENT			
	68-6830	FERTILE DISTRICT IMPROVEMENT			
		68-6830-27101	Revenue	2019	\$3.24
				2018	\$0.53
				2017	\$0.20
				2016	\$0.22
		68-6830-27102	Interest Revenue	2019	\$0.06
				2018	\$0.04
				2017	\$0.03
				2016	\$0.06
		68-6830-27103	Refund Interest Revenue	2020	(\$0.01)
				Fund Total:	\$4.37
				District Total:	\$4.37
			Tota	als by Year: 2020	(\$0.01)
				2019	\$3.30
				2018	\$0.57
				2017	\$0.23
				2016	\$0.28



District	Fund	Account	Description		Year	Period Revenue
MSPAF	RK COM	MUNITY RELATIONS PI	ROGRAM			
	57-0000	M S PARK COMMU	NITY RELATIONS FEE			
		57-0000-27101	Revenue		2019	\$94.84
					2018	\$15.60
					2017	\$6.15
					2016	\$6.13
					2014	\$0.07
					2013	\$0.03
					2012	\$0.04
					2011	\$0.02
					2009	\$0.02
					2008	\$0.07
					2007	\$0.04
		57,000,07400	1		2006	\$0.03
		57-0000-27102	Interest Revenue		2019	\$1.62
					2018	\$1.48
					2017	\$1.07
					2016	\$1.45
					2014	\$0.02
					2013	\$0.01 \$0.02
					2012 2011	\$0.02 \$0.02
					2009	\$0.02
					2009	\$0.06
					2007	\$0.04
					2006	\$0.04
		57-0000-27103	Refund Interest Revenue		2020	(\$0.34)
		37-0000 27 103	Refulla Interest Revenue	F	_	
					d Total:	\$128.53
				Distric	t Total:	\$128.53
				Totals by Year:	2020	(\$0.34)
					2019	\$96.46
					2018	\$17.08
					2017	\$7.22
					2016	\$7.58
					2014	\$0.09
					2013	\$0.04
					2012	\$0.06
					2011	\$0.04
					2009	\$0.03
					2008	\$0.13
					2007	\$0.08
					2006	\$0.06



District	Fund	Account	Description		Year	Period Revenue
COBUR		N RENEWAL DISTRICT				
	50-5006					
		50-5006-27101	Revenue		2019	\$812.20
					2018	\$130.40
					2017	\$50.29
					2016	\$48.36
					2015	\$0.04
					2014	\$0.46
					2013	\$0.09
					2012	\$0.27
					2011	\$0.16
					2010	\$0.01
					2009	\$0.13
					2008	\$0.41
					2007	\$0.31
					2006	\$0.16
		50-5006-27102	Interest Revenue		2019	\$13.71
					2018	\$12.26
					2017	\$8.68
					2016	\$11.44
					2015	\$0.01
					2014	\$0.17
					2013	\$0.04
					2012 2011	\$0.14
						\$0.09 \$0.01
					2010	\$0.01 \$0.09
					2009 2008	\$0.09
					2008	\$0.33 \$0.27
					2007	\$0.27 \$0.15
		50-5006-27103	Refund Interest Revenue		2020	
		50-5006-27105	Refulld Interest Revenue		2020	(\$2.91)
				Fund 1	Total:	\$1,087.77
				District 1	Total:	\$1,087.77
				Totals by Year:	2020	(\$2.91)
					2019	\$825.91
					2018	\$142.66
					2017	\$58.97
					2016	\$59.80
					2015	\$0.05
					2013	\$0.63
					2013	\$0.13
					2012	\$0.41
					2011	\$0.25
					2010	\$0.02
					2009	\$0.22
					2008	\$0.74
					2007	\$0.58
					2006	\$0.31



Fund Revenue Distribution For Period

District	Fund	Account	Description	Yea	Period Revenue
COTTAG	E GROV	E URBAN RENEWAL			
	50-5011	COTTAGE GROVE URBAN RENEWA	L		
		50-5011-27101	Revenue	2002	\$0.02
		50-5011-27102	Interest Revenue	2002	2 \$0.03
				Fund Tota	sl: \$0.05
				District Tota	I: \$0.05
			Т	otals by Year: 2002	2 \$0.05



Fund Revenue Distribution For Period

District	Fund	Account	Description		Year	Period Revenue
EUGENE	URBAN	RENEWAL DOWNTOWN				_
	50-5031	I EUGENE URBAN RENEWAL DOWNT	OWN			
		50-5031-27101	Revenue		2019	\$5,063.80
					2018	\$838.06
					2017	\$298.46
					2016	\$301.29
					2015	\$0.37
					2014	\$3.04
					2013	\$0.91
					2012	\$1.58
					2011	\$0.90
					2010	\$0.06
					2009	\$0.62
					2008	\$2.04
					2007	\$1.61
					2006	\$0.88
					2002	\$0.10
		50-5031-27102	Interest Revenue		2019	\$85.59
					2018	\$78.88
					2017	\$51.49
					2016	\$71.14
					2015	\$0.13
					2014	\$1.14
					2013	\$0.41
					2012	\$0.83
					2011	\$0.54
					2010	\$0.04
					2009	\$0.45
					2008	\$1.71
					2007	\$1.40
					2006	\$0.84
					2002	\$0.12
		50-5031-27103	Refund Interest Revenue		2020	(\$18.17)
				Fund	d Total:	\$6,790.26
				Distric	t Total:	\$6,790.26
				Totals by Year:	2020	(\$18.17)
					2019	\$5,149.39
					2018	\$916.94
					2017	\$349.95
					2016	\$372.43
					2015	\$0.50
					2014	\$4.18
					2013	\$1.32
					2012	\$2.41
					2012	
						\$1.44
					2010	\$0.10
					2009	\$1.07
					2008	\$3.75
					2007	\$3.01
					2006	\$1.72
					2002	\$0.22



LANE COUNTY

Fund Revenue Distribution For Period

District	Fund	Account	Description		Year	Period Revenue
EUGENE		RENEWAL RIVERFRONT				
	50-5033	B EUGENE URBAN RENEWAL RIVERF	RONT			
		50-5033-27101	Revenue		2019	\$5,493.40
					2018	\$777.38
					2017	\$305.35
					2016	\$281.02
					2015	\$0.26
					2014	\$2.00
					2013	\$0.60
					2012	\$0.81
					2011	\$0.42
					2010	\$0.03
					2009	\$0.26
					2008	\$0.75
					2007	\$0.52
					2006	\$0.29
					2002	\$0.02
		50-5033-27102	Interest Revenue		2019	\$92.87
					2018	\$73.18
					2017	\$52.68
					2016	\$66.33
					2015	\$0.09
					2014	\$0.75
					2013	\$0.28
					2012	\$0.43
					2011	\$0.26
					2010	\$0.02
					2009	\$0.19
					2008	\$0.61
					2007	\$0.46
					2006	\$0.28 \$0.03
		50-5033-27103	Refund Interest Revenue		2002 2020	\$0.02 (\$19.72)
		30 3033 27 103	Nordina interest Nevertue	Func	I Total:	\$7,131.84
				Distric		\$7,131.84
				Totals by Year:		(\$19.72)
					2019	\$5,586.27
					2018	\$850.56
					2017	\$358.03
					2016	\$347.35
					2015	\$0.35
					2014	\$2.75
					2013	\$0.88
					2012	\$1.24
					2011	\$0.68
					2010	\$0.05
					2009	\$0.45
					2009	\$1.36
					2007	\$0.98 \$0.57
					2006	\$0.57
					2002	\$0.04



Fund Revenue Distribution For Period

FIELD E				
	CONOMIC DEVELOPMENT A	AGENCY		
50-5056	SPRINGFIELD DOWNTO	WN URBAN RENEWAL		
	50-5056-27101	Revenue	2019	\$1,603.32
			2018	\$253.02
			2017	\$71.40
			2016	\$53.92
			2015	\$0.04
			2014	\$0.64
			2013	\$0.12
			2012	\$0.12
			2011	\$0.08
			2010	\$0.01
			2009	\$0.08
			2008	\$0.15
	50-5056-27102	Interest Revenue	2019	\$27.11
			2018	\$23.83
			2017	\$12.33
			2016	\$12.72
			2015	\$0.01
			2014	\$0.24
			2013	\$0.05
			2012	\$0.07
			2011	\$0.05
			2009	\$0.06
			2008	\$0.09
	50-5056-27103	Refund Interest Revenue	2020	(\$5.76)
			Fund Total:	\$2,053.70
50-5057	GLENWOOD URBAN RE	NEWAL		
	50-5057-27101	Revenue		\$2,046.61
			2018	\$339.08
			2017	\$122.00
			2016	\$125.21
			2015	\$0.16
			2014	\$1.27
			2013	\$0.36
			2012	\$0.62
			2011	\$0.14
			2010	\$0.01
			2009	\$0.11
			2008	\$0.39
			2007	\$0.30
			2006	\$0.10
	50-5057-27102	Interest Revenue	2019	\$34.63
			2018	\$31.92
			2017	\$21.04
			2016	\$29.55
			2015	\$0.04
			2014	\$0.48
			2013	\$0.15
			2012	\$0.33
			2011	\$0.08
			2010	\$0.01
			2009	\$0.07
	50-5057	50-5056-27102 50-5056-27103 50-5057 GLENWOOD URBAN RE 50-5057-27101	50-5056-27102 Interest Revenue 50-5056-27103 Refund Interest Revenue 50-5057 GLENWOOD URBAN RENEWAL 50-5057-27101 Revenue	2018 2017 2016 2015 2014 2013 2012 2011 2010 2009 2008 2008 2018 2017 2016 2019 2019 2019 2019 2019 2019 2019 2019



From 06-01-2020 To 06-15-2020

District	Fund	Account	Description	Yea	ear	Period Revenue
		50-5057-27102	Interest Revenue	200	08	\$0.32
				200	07	\$0.26
				200	06	\$0.09
		50-5057-27103	Refund Interest Revenue	202	20	(\$7.34)
				Fund Tot	tal:	\$2,747.99
				District Tot	tal:	\$4,801.69
				Totals by Year: 202	20	(\$13.10)
				201	19	\$3,711.67
				201	18	\$647.85
				201	17	\$226.77
				201	16	\$221.40
				201	15	\$0.25
				201	14	\$2.63
				201	13	\$0.68
				201	12	\$1.14
				201	11	\$0.35
				201	10	\$0.03
				200	09	\$0.32
				200	80	\$0.95
				200	07	\$0.56

\$0.19

2006



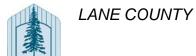
Fund Revenue Distribution For Period From 06-01-2020 To 06-15-2020

District	Fund	Account	Description		Year	Period Revenue
URBAN	RENEWA	AL AGENCY OF CITY OF FLORENCE				
	50-5043	FLORENCE URBAN RENEWAL				
		50-5043-27101	Revenue		2019	\$1,107.38
					2018	\$170.90
					2017	\$59.99
					2016	\$50.39
					2015	\$0.04
					2014	\$0.49
					2013	\$0.13
					2012	\$0.21
					2011	\$0.14
					2010	\$0.01
					2009	\$0.08
					2008	\$0.20
					2007	\$0.08
		50-5043-27102	Interest Revenue		2019	\$18.70
					2018	\$16.08
					2017	\$10.35
					2016	\$11.90
					2015	\$0.01
					2014	\$0.20
					2013	\$0.06
					2012	\$0.11
					2011	\$0.08
					2010	\$0.01
					2009	\$0.06
					2008	\$0.13
					2007	\$0.07
		50-5043-27103	Refund Interest Revenue		2020	(\$3.98)
				Fund	d Total:	\$1,443.82
				Distric	t Total:	\$1,443.82
				Totals by Year:	2020	(\$3.98)
					2019	\$1,126.08
					2018	\$186.98
					2017	\$70.34
					2016	\$62.29
					2015	\$0.05
					2014	\$0.69
					2013	\$0.19
					2013	\$0.32
					2011	\$0.22
					2010	\$0.02
					2009	\$0.14
					2008	\$0.33
					2007	\$0.15



Fund Revenue Distribution For Period

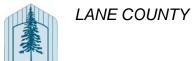
	1,568.80 \$238.87 \$92.01 \$92.16 \$0.13 \$1.12 \$0.32 \$0.56 \$0.31 \$0.02 \$0.22 \$0.68 \$0.46 \$0.25
\$10-5061-27101 Revenue 2019 \$1017	\$238.87 \$92.01 \$92.16 \$0.13 \$1.12 \$0.32 \$0.56 \$0.31 \$0.02 \$0.22 \$0.68 \$0.46
2018 2017 2016 2015 2014 2013 2012 2011 2010 2019 2009 2008 2007 2006 2002 50-5061-27102 Interest Revenue 2019 2018 2017 2016 2017 2016 2017 2016 2017 2016 2015 2011 2011 2011 2011 2011 2012 2012	\$238.87 \$92.01 \$92.16 \$0.13 \$1.12 \$0.32 \$0.56 \$0.31 \$0.02 \$0.22 \$0.68 \$0.46
2017 2016 2015 2014 2013 2012 2011 2010 2010 2009 2008 2007 2006 2002 50-5061-27102 Interest Revenue 2019 2018 2017 2016 2015 2015 2014 2013 2012	\$92.01 \$92.16 \$0.13 \$1.12 \$0.32 \$0.56 \$0.31 \$0.02 \$0.22 \$0.68 \$0.46
2016 2015 2014 2013 2012 2011 2010 2010 2009 2008 2007 2006 2002 50-5061-27102 Interest Revenue 2018 2017 2016 2017 2016 2017 2016 2015 2015 2014 2013 2012	\$92.16 \$0.13 \$1.12 \$0.32 \$0.56 \$0.31 \$0.02 \$0.22 \$0.68 \$0.46
2015 2014 2013 2012 2011 2010 2010 2009 2008 2007 2006 2002 50-5061-27102 Interest Revenue 2019 2018 2017 2016 2016 2015 2014 2013 2012	\$0.13 \$1.12 \$0.32 \$0.56 \$0.31 \$0.02 \$0.22 \$0.68 \$0.46
2014 2013 2012 2011 2010 2009 2008 2007 2006 2002 50-5061-27102 Interest Revenue 2019 2016 2016 2015 2014 2013 2012	\$1.12 \$0.32 \$0.56 \$0.31 \$0.02 \$0.22 \$0.68 \$0.46
2013 2012 2011 2011 2010 2009 2008 2007 2006 2002 50-5061-27102 Interest Revenue 2019 2018 2017 2016 2015 2014 2013 2012	\$0.32 \$0.56 \$0.31 \$0.02 \$0.22 \$0.68 \$0.46
2012 2011 2010 2009 2008 2007 2006 2002 50-5061-27102 Interest Revenue 2019 2018 2017 2016 2015 2014 2013 2012	\$0.56 \$0.31 \$0.02 \$0.22 \$0.68 \$0.46
2011 2010 2009 2008 2007 2006 2002 50-5061-27102 Interest Revenue 2019 2018 2017 2016 2015 2014 2013 2013	\$0.31 \$0.02 \$0.22 \$0.68 \$0.46
2010 2009 2008 2007 2006 2002 50-5061-27102 Interest Revenue 2019 2018 2017 2016 2015 2014 2013 2012	\$0.02 \$0.22 \$0.68 \$0.46
2009 2008 2007 2006 2002 50-5061-27102 Interest Revenue 2019 2018 2017 2016 2015 2014 2013 2012	\$0.22 \$0.68 \$0.46
2008 2007 2006 2002 50-5061-27102 Interest Revenue 2019 2018 2017 2016 2015 2014 2013 2012	\$0.68 \$0.46
2007 2006 2002 50-5061-27102 Interest Revenue 2019 2018 2017 2016 2015 2014 2013 2012	\$0.46
2006 2002 50-5061-27102 Interest Revenue 2019 2018 2017 2016 2015 2014 2013 2012	
2002 50-5061-27102 Interest Revenue 2019 2018 2017 2016 2015 2014 2013 2012	40.75
50-5061-27102 Interest Revenue 2019 2018 2017 2016 2015 2014 2013 2012	
2018 2017 2016 2015 2014 2013 2012	\$0.02
2017 2016 2015 2014 2013 2012	\$26.52
2016 2015 2014 2013 2012	\$22.48
2015 2014 2013 2012	\$15.87
2014 2013 2012	\$21.76
2013 2012	\$0.03
2012	\$0.42
	\$0.13
2011	\$0.30
	\$0.18
2010 2009	\$0.01 \$0.17
2009	\$0.17 \$0.53
2007	\$0.33
2007	\$0.40
2002	\$0.02
50-5061-27103 Refund Interest Revenue 2020	(\$5.63)
Fund Total: \$2	2,079.36
District Total: \$2	2,079.36
Totals by Year: 2020	(\$5.63)
2019 \$	1,595.32
	\$261.35
	\$107.88
	\$113.92
2015	\$0.16
2014	\$1.54
2013	\$0.45
2012	\$0.86
2011	\$0.49
2010	\$0.03
2009	\$0.39
2009	\$1.21
2007	Ψ1.21
	\$0.96
2006	\$0.86 \$0.40
2002	\$0.86 \$0.49 \$0.04



District	Fund	Account	Description	Year	Period Revenue
CRESW	ELL WA	TER CONTROL DISTRIC	т		
	67-670	7 CRESWELL WATER	CONTROL DISTRICT		
		67-6707-27101	Revenue	2019	\$7.35
				2018	\$0.29
				2017	\$0.13
				2016	\$0.14
		67-6707-27102	Interest Revenue	2019	\$0.12
				2018	\$0.01
				2016	\$0.01
		67-6707-27103	Refund Interest Revenue	2020	(\$0.03)
				Fund Total:	\$8.02
				District Total:	\$8.02
				Totals by Year: 2020	(\$0.03)
				2019	\$7.47
				2018	\$0.30
				2017	\$0.13
				2016	\$0.15



District	Fund	Account	Description		Year	Period Revenue
JUNCTIO	ON CITY	WATER CONTROL-SPECIA				
	68-6836		R CONTROL - SPECIAL DISTRICT			
		68-6836-27101	Revenue		2019	\$74.10
					2018	\$12.62
					2017	\$4.93
					2016	\$4.88
					2014	\$0.05
					2013	\$0.01
					2012	\$0.01
					2009	\$0.01
					2008	\$0.02
					2007	\$0.02
					2006	\$0.01
		68-6836-27102	Interest Revenue		2019	\$1.25
					2018	\$1.19
					2017	\$0.85
					2016	\$1.16
					2014	\$0.02
					2012	\$0.01
					2009	\$0.01
					2008	\$0.02
					2007	\$0.02
		00 0000 07400	B (11 ()) B		2006	\$0.01
		68-6836-27103	Refund Interest Revenue		2020	(\$0.26)
				Fund	d Total:	\$100.94
				Distric	t Total:	\$100.94
				Totals by Year:	2020	(\$0.26)
					2019	\$75.35
					2018	\$13.81
					2017	\$5.78
					2016	\$6.04
					2014	\$0.07
					2013	\$0.01
					2012	\$0.02
					2009	\$0.02
					2008	\$0.04
					2008	\$0.04
					2006	\$0.02



District	Fund	Account	Description		Year	Period Revenue
RIVER F	ROAD WA	ATER CONTROL SUBDIST	RICT 1			
	68-6845	RIVER ROAD WATER	CONTROL SUBDISTRICT 1			
		68-6845-27101	Revenue		2019	\$28.02
					2018	\$4.37
					2017	\$1.77
					2016	\$1.73
					2014	\$0.02
					2012	\$0.01
		68-6845-27102	Interest Revenue		2019	\$0.46
					2018	\$0.41
					2017	\$0.31
					2016	\$0.42
		68-6845-27103	Refund Interest Revenue		2020	(\$0.10)
				Fund	d Total:	\$37.42
				Distric	t Total:	\$37.42
				Totals by Year:	2020	(\$0.10)
					2019	\$28.48
					2018	\$4.78
					2017	\$2.08
					2016	\$2.15
					2014	\$0.02
					2012	\$0.01



Fund Revenue Distribution For Period

District	Fund	Account	Description		Year	Period Revenue
BLUE RI	IVER WA	TER DISTRICT				
	67-6705	BLUE RIVER WATER DISTRICT				
		67-6705-27101	Revenue		2019	\$46.53
					2018	\$7.51
					2017	\$2.76
					2016	\$2.72
					2014	\$0.02
					2013	\$0.01
					2012	\$0.01
					2009	\$0.01
					2008	\$0.02
					2007	\$0.02
					2006	\$0.01
		67-6705-27102	Interest Revenue		2019	\$0.77
					2018	\$0.72
					2017	\$0.49
					2016	\$0.64
					2012	\$0.01
					2007	\$0.02
					2006	\$0.01
		67-6705-27103	Refund Interest Revenue		2020	(\$0.17)
				Fund	d Total:	\$62.11
				Distric	t Total:	\$62.11
				Totals by Year:	2020	(\$0.17)
					2019	\$47.30
					2018	\$8.23
					2017	\$3.25
					2016	\$3.36
					2014	\$0.02
					2013	\$0.01
					2013	\$0.02
					2012	
						\$0.01
					2008	\$0.02
					2007	\$0.04
					2006	\$0.02



District	Fund	Account	Description		Year	Period Revenue
GLENW	OOD WA	TER DISTRICT				
	67-6710	GLENWOOD WATER DISTRICT				
		67-6710-27101	Revenue		2019	\$371.96
					2018	\$60.47
					2017	\$24.79
					2016	\$25.24
					2015	\$0.03
					2014	\$0.28
					2013	\$0.08
					2012	\$0.15
					2011 2010	\$0.08 \$0.01
					2010	\$0.06
					2009	\$0.08
					2007	\$0.15
					2006	\$0.09
		67-6710-27102	Interest Revenue		2019	\$6.28
		0. 0. 10 2. 102	interest Nevende		2018	\$5.69
					2017	\$4.28
					2016	\$5.96
					2015	\$0.01
					2014	\$0.09
					2013	\$0.04
					2012	\$0.08
					2011	\$0.06
					2009	\$0.05
					2008	\$0.18
					2007	\$0.14
					2006	\$0.09
		67-6710-27103	Refund Interest Revenue		2020	(\$1.33)
				Fund	d Total:	\$505.22
				Distric	t Total:	\$505.22
				Totals by Year:	2020	(\$1.33)
					2019	\$378.24
					2018	\$66.16
					2017	\$29.07
					2016	\$31.20
					2015	\$0.04
					2014	\$0.37
					2013	\$0.12
					2012	\$0.23
					2012	\$0.14
					2010	\$0.01
					2009	\$0.01
					2009	\$0.39
						\$0.39 \$0.29
					2007	
					2006	\$0.18



LANE COUNTY


Fund Revenue Distribution For Period

From 06-01-2020 To 06-15-2020

OREGON	_					
District	Fund	Account	Description		Year	Period Revenue
HECETA	WATER	PUD				
	67-6715	HECETA WATER PUD				
		67-6715-27101	Revenue		2015	\$0.01
					2014	\$0.13
					2013	\$0.04
					2012	\$0.08
					2011	\$0.04
					2009	\$0.03
					2008	\$0.10
					2007	\$0.07
					2006	\$0.04
		67-6715-27102	Interest Revenue		2014	\$0.05
					2013	\$0.01
					2012	\$0.04
					2011	\$0.02
					2009	\$0.02
					2008	\$0.06
					2007	\$0.06
					2006	\$0.04
				Fund	d Total:	\$0.84
				Distric	t Total:	\$0.84
				Totals by Year:	2015	\$0.01
					2014	\$0.18
					2013	\$0.05
					2012	\$0.12
					2011	\$0.06
					2009	\$0.05
					2008	\$0.16
					2007	\$0.13
						*

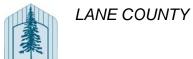
\$0.08

2006

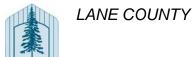


Fund Revenue Distribution For Period

District	Fund	Account	Description		Year	Period Revenue
JUNCTIO		WATER CONTROL DISTRICT				
	68-6835					
		68-6835-27101	Revenue		2019	\$598.01
					2018	\$90.79
					2017	\$35.60
					2016	\$33.12
					2015	\$0.04
					2014	\$0.31
					2013	\$0.09
					2012	\$0.15
					2011	\$0.09
					2010	\$0.01
					2009	\$0.06
					2008	\$0.21
					2007	\$0.15
					2006	\$0.09
					2002	\$0.01
		68-6835-27102	Interest Revenue		2019	\$10.09
					2018	\$8.54
					2017	\$6.14
					2016	\$7.81 \$0.01
					2015	\$0.01 \$0.12
					2014	
					2013	\$0.04
					2012 2011	\$0.08 \$0.06
					2009	\$0.06 \$0.05
					2009	\$0.03 \$0.18
					2007	\$0.13
					2007	\$0.08
					2002	\$0.00
		68-6835-27103	Refund Interest Revenue		2020	(\$2.14)
		00-0033-27103	Refulla lillerest Revenue	_	_	
					d Total:	\$789.93
				Distric	t Total:	\$789.93
				Totals by Year:	2020	(\$2.14)
					2019	\$608.10
					2018	\$99.33
					2017	\$41.74
					2016	\$40.93
					2015	\$0.05
					2014	\$0.43
					2013	\$0.13
					2012	\$0.23
					2011	\$0.15
					2010	\$0.01
					2009	\$0.11
					2008	\$0.39
					2007	\$0.28
					2006	\$0.17
					2002	\$0.02



District Fund Account		Description		Year	Period Revenue
MARCOLA WATER DISTRIC	СТ				
67-6725 MARC	OLA WATER DISTRICT				
67-6725-2	27101	Revenue		2019	\$25.89
				2018	\$3.96
				2017	\$1.54
				2016	\$1.49
				2014	\$0.01
				2012	\$0.01
67-6725-2	27102	Interest Revenue		2019	\$0.43
				2018	\$0.36
				2017	\$0.26
				2016	\$0.36
67-6725-2	27103	Refund Interest Revenue		2020	(\$0.09)
			Fund	l Total:	\$34.22
			District	t Total:	\$34.22
			Totals by Year:	2020	(\$0.09)
				2019	\$26.32
				2018	\$4.32
				2017	\$1.80
				2016	\$1.85
				2014	\$0.01
				2012	\$0.01



District	Fund	Account	Description	Year	Period Revenue
MCKEN	ZIE PALIS	SADES WATER SUPPLY CORP			
	67-6727	MCKENZIE PALISADES WATER SU	PPLY CORP		
		67-6727-27101	Revenue	2019	\$13.05
				2018	\$2.08
				2017	\$0.83
				2016	\$0.81
		67-6727-27102	Interest Revenue	2019	\$0.22
				2018	\$0.20
				2017	\$0.14
				2016	\$0.20
		67-6727-27103	Refund Interest Revenue	2020	(\$0.04)
				Fund Total:	\$17.49
				District Total:	\$17.49
			Tota	als by Year: 2020	(\$0.04)
				2019	\$13.27
				2018	\$2.28
				2017	\$0.97
				2016	\$1.01



LANE COUNTY

Fund Revenue Distribution For Period

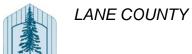
District	Fund	Account	Description		Year	Period Revenue
RAINBO	W WATE	R & FIRE DISTRICT				_
	67-6735	RAINBOW WATER & FIRE DISTRICT				
		67-6735-27101	Revenue		2019	\$3,137.09
					2018	\$483.17
					2017	\$195.07
					2016	\$194.78
					2015	\$0.25
					2014	\$1.97
					2013	\$0.61
					2012	\$1.07
					2011	\$0.58
					2010	\$0.03
					2009 2008	\$0.38 \$1.20
					2007	\$0.91
					2006	\$0.44
					2002	\$0.03
		67-6735-27102	Interest Revenue		2019	\$53.01
		0. 0. 00 202			2018	\$45.47
					2017	\$33.67
					2016	\$45.95
					2015	\$0.08
					2014	\$0.74
					2013	\$0.28
					2012	\$0.57
					2011	\$0.34
					2010	\$0.02
					2009	\$0.28
					2008	\$0.99
					2007	\$0.79
					2006	\$0.41
		07.0705.07400	Defendation of December		2002	\$0.04
		67-6735-27103	Refund Interest Revenue		2020	(\$11.26)
				Fund	d Total:	\$4,188.96
				Distric	t Total:	\$4,188.96
				Totals by Year:	2020	(\$11.26)
					2019	\$3,190.10
					2018	\$528.64
					2017	\$228.74
					2016	\$240.73
					2015	\$0.33
					2014	\$2.71
					2013	\$0.89
					2012	\$1.64
					2011	\$0.92
					2010	\$0.05
					2009	\$0.66
					2008	\$2.19
					2007	\$1.70
					2006	\$0.85
					2002	\$0.07
				L	- ==	\$0.0 .



LANE COUNTY

Fund Revenue Distribution For Period

District Fund	Account	Description		Year	Period Revenue
RIVER ROAD WA	ATER DISTRICT				
67-6740	0 RIVER ROAD WATER DISTRICT				
	67-6740-27101	Revenue		2019	\$2,102.36
				2018	\$332.25
				2017	\$130.84
				2016	\$129.46
				2015	\$0.16
				2014	\$1.36
				2013	\$0.42
				2012	\$0.72 \$0.38
				2011 2010	\$0.38 \$0.02
				2009	\$0.02 \$0.26
				2009	\$0.84
				2007	\$0.62
				2006	\$0.35
				2002	\$0.03
	67-6740-27102	Interest Revenue		2019	\$35.54
				2018	\$31.27
				2017	\$22.57
				2016	\$30.55
				2015	\$0.04
				2014	\$0.51
				2013	\$0.19
				2012	\$0.39
				2011	\$0.23
				2010	\$0.02
				2009	\$0.19
				2008	\$0.68
				2007	\$0.54
				2006	\$0.33
				2002	\$0.03
	67-6740-27103	Refund Interest Revenue		2020	(\$7.54)
			Fund	d Total:	\$2,815.61
			Distric	t Total:	\$2,815.61
			Totals by Year:	2020	(\$7.54)
				2019	\$2,137.90
				2018	\$363.52
				2017	\$153.41
				2016	\$160.01
				2015	\$0.20
				2014	\$1.87
				2013	\$0.61
				2012	\$1.11
				2011	\$0.61
				2010	\$0.04
				2009	\$0.45
				2008	\$1.52
				2007	\$1.16
				2007	\$0.68
				2002	\$0.06
				2002	ψ0.00



District	Fund	Account	Description		Year	Period Revenue
SHANGE	RI LA WA	TER DISTRICT				
	67-6900	SHANGRI LA WATER DISTRICT				
		67-6900-27101	Revenue		2019	\$113.55
					2018	\$17.78
					2017	\$7.07
					2016	\$6.99
					2014	\$0.07
					2013	\$0.03
					2012	\$0.04
					2011	\$0.02
		67-6900-27102	Interest Revenue		2019	\$1.91
					2018	\$1.68
					2017	\$1.22
					2016	\$1.65
					2014	\$0.02
					2013	\$0.01
					2012	\$0.02
					2011	\$0.01
		67-6900-27103	Refund Interest Revenue		2020	(\$0.41)
				Fund	l Total:	\$151.66
				District	Total:	\$151.66
			Tota	als by Year:	2020	(\$0.41)
					2019	\$115.46
					2018	\$19.46
					2017	\$8.29
					2016	\$8.64
					2014	\$0.09
					2013	\$0.04
					2012	\$0.06
					2011	\$0.03





From 06-01-2020 To 06-15-2020

District	Fund	Account	Description	Year	Period Revenue
				Report Total:	\$1,588,447.21
				Totals by Year: 2020	(\$24,221.49)
				2019	\$1,195,139.01
				2018	\$214,170.41
				2017	\$94,650.84
				2016	\$102,199.07
				2015	\$212.10
				2014	\$1,368.25
				2013	\$420.78
				2012	\$820.37
				2011	\$438.16
				2010	\$29.94
				2009	\$431.41
				2008	\$1,304.68
				2007	\$899.40
				2006	\$541.17

(End of Report)

2002

\$43.11